

effective January 1















medical-grade refrigerators

medical-grade freezers

ice and water dispensers

ice machines

slope front bins



LIST PRICE SCHEDULE

Contents

TERMS AND POLICIES	4
MEDICAL-GRADE REFRIGERATORS AND FREEZERS	5
Follett authorized installation services	6
REF1 and REF2 countertop refrigerators	
REF4P and REF5P Performance Plus undercounter refrigerators	8
REF5BBP-T Performance Plus undercounter blood bank refrigerators	
REF12-LB, REF20-LB/PH, REF25-LB/PH and REF45-LB/PH single and double door upright refrigerators for	
laboratory and pharmacy	
REF20-BB, REF25-BB and REF45-BB single and double door upright refrigerators for blood banks	
TEREF6 solid state undercounter refrigerators	
FZR1 and FZR2 countertop freezers	
FZR4P and FZR5P Performance Plus undercounter freezers	
FZR5PLP-T Performance Plus undercounter plasma freezer FZR20-LB and FZR25-LB single door upright freezers for laboratory and pharmacy	
FZR20 and FZR25 single door upright freezers for plasma	
12N20 and 12N23 single door upright neezers for plasma	17
ICE AND WATER DISPENSERS	. 18
Symphony Plus ice and water dispensers – 12 series	
Symphony Plus ice-only dispensers – 12 series	
Symphony Plus ice and water dispensers with removable ice machine – 25 and 50 series	
Symphony Plus series ice-only dispensers – 25 and 50 series	
Symphony Plus ice and water dispensers with removable ice machine – 110 series	
Symphony Plus manual load ice and water dispensers - 110 series	
Symphony Plus ice-only dispensers – 110 series	
Symphony Plus base stand options	23
ICE AND WATER DISPENSER ACCESSORIES	. 24
Water treatment accessories for Symphony Plus ice and water dispensers	24
Cleaning and sanitizing accessories for Symphony Plus ice and water dispensers	
Other accessories for Symphony Plus ice and water dispensers	
Replacement ice machine for use in existing Symphony and Symphony Plus dispensers	
Replacement ice machine ordering matrix	26
ICE MACHINES	27
Maestro Plus ice machine bins – 425 series	
Maestro Plus flake ice machines for ice storage bins – 425 series	
Maestro Plus Chewblet ice machines for ice storage bins – 425 series	
Maestro Plus Chewblet ice machines for countertop ice and beverage dispensers – 425 series	
Top kits for top mount model Maestro Plus 425 series ice machines used with	
countertop ice and beverage dispensers	31
Top kits for RIDE model Maestro Plus and Horizon Elite series ice machines for use with	
countertop ice and beverage dispensers	
Horizon Elite Chewblet ice machines for ice storage bins – 710 series	
Horizon Elite Chewblet ice machines for countertop ice and beverage dispensers – 710 series	
Top kits for Horizon Elite 710 RIDE ice machines for use with countertop ice and beverage dispensers.	
Top kits for Horizon Elite 710 series ice machines for use with countertop ice and beverage dispensers.	34
ICE MACHINE ACCESSORIES	. 35
Water treatment accessories for ice machines	
Cleaning and sanitizing accessories for ice machines	35

CE STORAGE, ICE TRANSPORT AND ICE HANDLING	37
Slope front bins	. 38

www.folletthealthcare.com JANUARY 1, 2021 ■ 3

Terms and policies

Terms

- Products for sale meet all regulatory compliances as noted in the appropriate Follett Product Specification Sheet at the time of sale. Customer understands and accepts these products as meeting the designated regulatory compliances.
- Net 30 day terms on approved accounts
- Prices subject to change without notice
- Specifications subject to change without notice
- This price list supersedes all others
- Pricing is in USD
- Products priced with EX Works (EXW) terms
- · Other shipping terms available upon request

Return Policy

Non-standard equipment cannot be returned.

Follett equipment may be returned for credit under the following conditions:

- The equipment is new and unused
- A return authorization number has been issued by customer service within 45 days after shipment
- Follett receives the equipment at the factory in Easton, PA within 30 days after issuance of the return authorization number
- The equipment must be returned in Follett packaging. If the packaging has been damaged or discarded, Follett will forward new packaging at the customer's expense.

Note: Return freight charges are the responsibility of the customer. If equipment is returned and is damaged because of improper packaging, Follett Products, LLC will not be held responsible.

Credit will be issued when the equipment has been inspected by Follett and deemed suitable to be returned to stock.

Note: A 20% restocking charge will be deducted from the credit. If the cost to return the product to stock exceeds 20%, the actual cost will be deducted.

4 ■ JANUARY 1, 2021 www.folletthealthcare.com

Medical-grade refrigerators and freezers

Follett medical-grade refrigerators and freezers provide the consistent, stable temperatures and access security required for patient floor, lab and pharmacy applications. Heavy-duty compressors and powerful forced-air cooling provide exceptional temperature consistency, quick temperature pull down and rapid recovery following door openings.

Warranty

Medical-grade countertop and undercounter refrigerators and freezers

Follett Products, LLC warrants to the original end user that all parts shall be free from defects in material and workmanship under normal use and service for a period of 2 years from the date of installation. Date of installation shall not exceed 90 days from date of shipment. Parts and labor for repair within this 2 year period are covered under this warranty.

The compressor shall be covered for an additional 3 years (parts only), for a total of 5 years from the date of installation.

TEREF sold state undercounter refrigerators

Follett Products, LLC warrants to the original end user that all parts shall be free from defects in material and workmanship under normal use and service for a period of 2 years from the date of installation. Date of installation shall not exceed 90 days from date of shipment. Parts and labor for repair within this 2 year period are covered under this warranty.

The heat pump shall be covered for an additional 3 years (parts only), for a total of 5 years from the date of installation.

Medical-grade upright refrigerators and freezers

Follett Products, LLC warrants to the original purchaser that all parts shall be free from defects in material and workmanship under normal use and service for a period of 2 years from the date of installation. Date of installation shall not exceed 90 days from date of shipment. Parts and labor for repair within this 2 year period are covered under this warranty.

The compressor shall be covered for an additional 3 years (parts only), for a total of 5 years from the date of installation.

WARRANTY CONDITIONS

- Warranty labor must be performed by the local Follett authorized service provider.
- The equipment has been installed and operated in compliance with instructions provided by Follett.
- Malfunctions or damage due to alterations, improper operation, outdoor use, neglect, vandalism, fire, acts of God, or any situation beyond the control of Follett are expressly excluded from this warranty.
- Follett reserves the right to require that any parts covered under this warranty be returned to Follett prepaid and verified as defective upon examination.
- Any damages resulting from shipment of the unit are expressly excluded. Follett advises customers to carefully examine all shipments prior to acceptance and note all potential damage concerns on the appropriate shipping papers.
- Excess labor charges resulting from security clearance procedures, safety training, travel time greater than one hour or 50 miles (80 km), premium time labor; after hours, weekends, holidays, etc., will not be covered by Follett Products, LLC and are the responsibility of the equipment owner.

This warranty is expressly made in lieu of other warranties, expressed or implied, including any implied warranty of merchantability or fitness for a particular purpose except as provided in the warranty with respect to defects in material and workmanship. Follett Products, LLC will not be liable for any consequential damages, expenses, connecting or disconnecting charges, or any losses or damages resulting from a defect of the machine. Questions concerning this warranty should be directed to Follett Products, LLC, technical service at +1 (877) 612-5086 or +1 (610) 252-7301.

Follett authorized installation services¹

Authorized installation

Equipment is shipped via Follett logistics partner, delivered to customer's facility, and positioned in final customer-designated location by certified technicians. Certified Follett technician will remove and discard all packaging material, install casters, make all electrical connections, and complete set up to ensure the unit is fully operational and ready to be used by customer.

For additional product information and terms and conditions, request form# 8620.

Countertop and undercounter refrigerators and freezers

Item number	Description	Price
AS1	Authorized installation, first unit	\$325
	Authorized installation, subsequent units of the same model to the same location	\$125





REF5P

Single door upright refrigerators and freezers

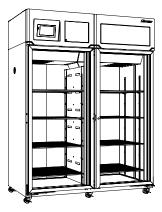
Item number	Description	Price
AS2	Authorized installation, first unit	\$475
	Authorized installation, subsequent units of the same model to the same location	\$175



REF20-LB

Double door upright refrigerators

Item number	Description	Price
AS3	Authorized installation, first unit	\$775
	Authorized installation, subsequent units of the same model to the same location	\$250



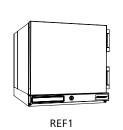
REF45-LB

¹ Authorized services available only with Follett contracted logistics provider and does not include dock-to-dock common carrier freight charges.

REF1 and REF2 countertop refrigerators

Medical-grade forced air countertop refrigerators with external temperature display in F or C, integral high/low alarming and epoxy-coated shelving. Stainless steel construction on interior/exterior.

For additional product information, request form# 6555 for REF1 or 6560 for REF2.





Item number	Cubic capacity cu ft (L)	Width in (cm)	Depth in (cm)	Height in (cm)	Voltage	Approx. ship wt lb (kg)	List price
REF1	1.0 (28)	18.60 (47.2)	24.00 (61.0)	17.93 (45.5)	115/60	95 (43)	\$3,665
REF2	1.8 (51)	18.60 (47.2)	24.00 (61.0)	27.93 (70.9)	115/60	95 (43)	\$3,905

REF1 and REF2 options

Description	List price
Factory-installed keypad locking system (must be specified at time of order)	\$710
Factory-installed slide-out drawer with removable condensate pan (must be specified at time of order)	\$135

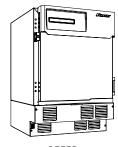
REF1 and REF2 accessories

Item number	Description	Net price
00969931	Organizing bins, set of 6	\$45
00969956	Additional shelf (1)	\$45
00959296	Glycerine, 16 oz	\$30
00969949	Wall mount kit	\$305
01111947	Casters (set of 4)	\$175
01184845	Pedestal, 2.00" (5.08 cm)	\$280
01025899	Pedestal, fan-assist, 4.50" (11.43 cm)	\$200
01025881	Pedestal, 12.00" (30.5 cm)	\$200
01100742	Stacking kit (countertop on countertop)	\$285
01100759	Stacking kit (countertop on Performance Plus undercounter)	\$285
01142363	Stacking kit (countertop on REF/FZR Series undercounter)	\$285
01092022	NO/NC dry contacts for connection to remote alarm systems	\$20
00168674	Temperature surveillance module (includes alarm, 6.00" (15.24 cm) chart recorder, remote contacts)	\$1,010

REF4P and REF5P Performance Plus undercounter refrigerators

Medical-grade, undercounter refrigerators, freestanding or stackable, with external temperature display in F or C, integral high/low alarming and 2 epoxy-coated shelves. Stainless steel construction on interior/exterior. For undercounter applications: model REF4P fits below 34.00" (86.4 cm) ADA-compatible counter and model REF5P fits below a standard 36.00" (91.4 cm) high counter. Right-hinged or left-hinged door must be specified at time of order.

For additional product information, request form# 6455 for REF4P, 6460 for REF5P, 6505 for REF4P-T, or 6510 for REF5P-T.



REF5P

Item number	Cubic capacity cu ft (L)	Width in (cm)	Depth in (cm)	Height in (cm)	Voltage	Approx. ship wt lb (kg)	List price
REF4P	3.9 (110)	23.75 (60.3)	27.00 (68.6)	31.38 (79.7)	115/60	205 (93)	\$4,580
REF5P	4.5 (127)	23.75 (60.3)	27.00 (68.6)	34.00 (86.4)	115/60	205 (93)	\$4,580
7" LCD touchscreen	display						
REF4P-T	3.9 (110)	23.75 (60.3)	27.00 (68.6)	31.38 (79.7)	115/60	205 (93)	\$5,870
REF5P-T	4.5 (127)	23.75 (60.3)	27.00 (68.6)	34.00 (86.4)	115/60	205 (93)	\$5,870

REF4P/T and REF5P/T factory-installed options

Description	List price
Glass door	\$510
Keypad and electronic lock for LED controls	\$710
Keypad and electronic lock for touchscreen models	\$405

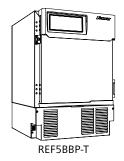
REF4P/T and REF5P/T accessories

Item number	Description	Net price
00112185	Temperature alarm with dry contacts for remote alarming	\$310
00168674	Temperature surveillance module (includes alarm, 6.00" (15.24 cm) chart recorder, remote contacts)	\$1,010
01054006	Stacking kit (Performance Plus on Performance Plus)	\$275
01067172	Stacking kit (REF/FZR Series on Performance Plus)	\$285
01059120	Pedestal base, 23.75" wide x 24.00" deep x 17.00" high (60.3 x 61.0 x 43.2 cm), stainless	\$435
01059104	Seismic bracket kit	\$185
00153700	Wall mount kit	\$220
00959296	Glycerine, 16 oz	\$30
01059112	Extra key	\$15
01059096	Universal ADC-compatible bracket (for all medication dispensing system locks)	\$60
01053644	Drawer accessory kit (1 drawer, glide hardware, flush front panel)	\$155
01067750	Drawer accessory kit (2 drawers, glide hardware, flush front panel)	\$210
01059484	Epoxy-coated shelf (1)	\$70
01053636	Casters (set of 4 with spacers)	\$130
01092022	NO/NC dry contacts for connection to remote alarm systems	\$20

REF5BBP-T Performance Plus undercounter blood bank refrigerators

High performance, undercounter blood bank refrigerator, freestanding or stackable, with 7" LCD touchscreen user interface with integral data and event logging. Stainless steel construction on interior/exterior with internal LED lighting. For undercounter applications: fits below a standard 36.00" (91.4 cm) high counter. Right-hinged or left-hinged door must be specified at time of order. Two full extension, stainless drawers standard. Includes separate temperature surveillance module with audible/visual alarm, 7-day chart recorder and digital product temperature display. Meets AABB, FDA, ARC requirements for storage of blood products at 4 C.





Item number	Cubic capacity cu ft (L)	Width in (cm)	Depth in (cm)	Height in (cm)	Voltage	Approx. ship wt lb (kg)	List price
REF5BBP-T	4.5 (127) (60) 450 ml bags	23.75 (60.3)	27.00 (68.6)	34.00 (86.4)	115/60	205 (93)	\$8,795

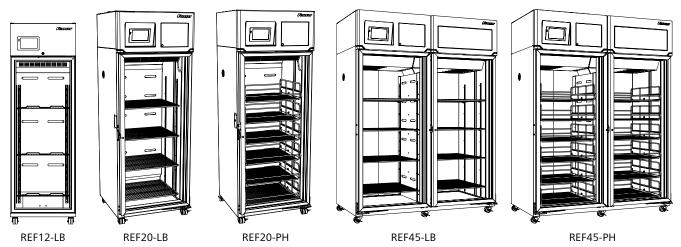
REF5BBP-T factory-installed options

Description	List price
Glass door	\$510
Keypad and electronic lock for blood bank refrigerators	\$405

REF5BBP-T accessories

Item number	Description	Net price
01054006	Stacking kit (Performance Plus on Performance Plus)	\$275
01067172	Stacking kit (REF/FZR Series on Performance Plus)	\$285
01059120	Pedestal base, 23.75" wide x 24.00" deep x 17.00" high (60.3 x 61.0 x 43.2 cm), stainless	\$435
01059104	Seismic bracket kit	\$185
00153700	Wall mount kit	\$220
00959296	Glycerine, 16 oz	\$30
01059112	Extra key	\$15
01059096	Universal ADC-compatible bracket (for all medication dispensing system locks)	\$60
01059484	Epoxy-coated shelf (1)	\$70
01053636	Casters (set of 4 with spacers)	\$130

REF12-LB, REF20-LB/PH, REF25-LB/PH and REF45-LB/PH single and double door upright refrigerators for laboratory and pharmacy



Medical-grade laboratory and pharmacy refrigerators for critical product storage. Stainless steel interior/exterior with top temperature probe and 16 oz bottle of glycerine. Right-hinged, left-hinged and outer-hinged (double door only) self-closing doors available in fullview, double pane glass with Low-E coating or solid stainless steel – must be specified at time of order. External 7" touchscreen LCD user interface with integral data and event logging, user-programmable temperature display and integral alarming functions. 4 epoxy-coated shelves or 6 roll-out baskets standard in single door models. 8 epoxy-coated shelves or 12 roll-out baskets standard in double door models.

For additional product information, request form# 8545 for REF12-LB, 8045 for REF20-LB/PH, 8050 for REF25-LB/PH, 8150 for REF45-LB, or 8155 for REF45-PH.

Item number	Cubic capacity cu ft (L)	Width in (cm)	Depth in (cm)	Height in (cm)	Voltage	Storage system	Approx. ship wt lb (kg)	List price
REF12-LB	11.8 (334)	23.62 (60.0)	27.25 (69.2)	72.75 (184.8)	115/60	4 shelves	529 (240)	Contact factory
REF20-LB	19.7 (558)	29.75 (75.6)	30.50 (77.5)	79.50 (201.9)	115/60	4 shelves	397 (180)	Contact factory
REF20-PH	19.7 (558)	29.75 (75.6)	30.50 (77.5)	79.50 (201.9)	115/60	6 baskets	460 (209)	Contact factory
REF25-LB	24.6 (697)	29.75 (75.6)	36.50 (92.7)	79.50 (201.9)	115/60	4 shelves	470 (213)	Contact factory
REF25-PH	24.6 (697)	29.75 (75.6)	36.50 (92.7)	79.50 (201.9)	115/60	6 baskets	470 (213)	Contact factory
REF45-LB	45.0 (1274)	59.75 (151.8)	33.55 (85.2)	79.54 (202.0)	115/60	8 shelves	750 (341)	Contact factory
REF45-PH	45.0 (1274)	59.75 (151.8)	33.55 (85.2)	79.54 (202.0)	115/60	12 baskets	890 (404)	Contact factory

REF20-LB/PH and REF25-LB/PH factory-installed options

Description	List price
Heated door	\$525
Keypad and electronic lock	\$525
Solid stainless steel door	\$370

REF45-LB/PH factory-installed options

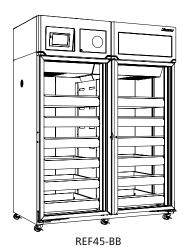
Description	List price
Heated doors	\$700
Keypad and electronic lock (outer-hinged units only)	\$700
Solid stainless steel doors, set of 2	\$700

REF12-LB, REF20-LB/PH, REF25-LB/PH and REF45-LB/PH accessories

Item number	Description	Net price
01312529	Replacement CRS (Complete Refrigeration System) module, REF12	\$1,000
00939785	Replacement CRS (Complete Refrigeration System) module, REF20/25	\$1,585
01147891	Replacement high-side refrigeration module (complete condensing unit), REF45	\$1,270
01311976	Additional shelves (1), REF12-LB	\$65
00927251	Additional shelves (2), REF20-LB	\$130
00927269	Additional shelves (2), REF25-LB and REF45-LB	\$130
00927202	Pyxis® compatible door bracket, REF20/25/45	\$155
00978296	medDISPENSE® compatible door bracket, REF20/25/45	\$155
00966432	Omnicell® compatible door bracket, REF20/25/45	\$155
01319441	Wall bracket kit, seismic anchoring, REF12	\$120
00927194	Wall bracket kit, seismic anchoring, REF20/25/45	\$120
01140458	Replacement "quick-connect" RTD probe with ISO 17025 certificate of traceable calibration, REF12/20/25/45	\$235

REF20-BB, REF25-BB and REF45-BB single and double door upright refrigerators for blood banks





Blood bank refrigerators meet AABB and FDA requirements for storage of blood at 4 C. Stainless steel interior/exterior with top and bottom temperature probes and 16 oz bottle of glycerine. Right-hinged, left-hinged and outer-hinged (double door only) self-closing glass doors with full-view, double pane glass with Low-E coating – hinging must be specified at time of order. External 7" touchscreen LCD user interface with integral data and event logging, user-programmable temperature display and integral alarming functions. 6.00" (15.24 cm) chart recorder and 6 stainless steel, full-extension drawers standard in single door models. 12 stainless steel, fullextension drawers standard in double door models.

For additional product information, request form# 8055 for REF20, 8060 for REF25, or 8160 for REF45.

Item number	Cubic capacity cu ft (L)	Width in (cm)	Depth in (cm)	Height in (cm)	Voltage	Storage system	Approx. ship wt lb (kg)	List price
REF20-BB	19.7 (558) (312) 450 ml bags	29.75 (75.6)	30.50 (77.5)	79.50 (201.9)	115/60	6 drawers	475 (215)	Contact factory
REF25-BB	24.6 (697) (432) 450 ml bags	29.75 (75.6)	36.50 (92.7)	79.50 (201.9)	115/60	6 drawers	525 (239)	Contact factory
REF45-BB	45.0 (1274) (816) 450 ml bags	59.75 (151.8)	33.55 (85.2)	79.54 (202.0)	115/60	12 drawers	930 (422)	Contact factory

REF20-BB and REF25-BB factory-installed options

Description	List price
Heated door	\$525
Keypad and electronic lock	\$525

REF45-BB factory-installed options

Description	List price
Heated doors	\$700
Keypad and electronic lock (outer-hinged units only)	\$700

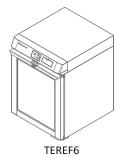
REF20-BB, REF25-BB and REF45-BB accessories

Item number	Description	Net price
00939785	Replacement CRS (Complete Refrigeration System) module, REF20/25	\$1,585
01147891	Replacement high-side refrigeration module (complete condensing unit), REF45	\$1,270
00927194	Wall bracket kit, seismic anchoring, REF20/25/45	\$120
01140458	Replacement "quick-connect" RTD probe with ISO 17025 certificate of traceable calibration, all models	\$235

TEREF6 solid state undercounter refrigerators

ADA-height compressor-free undercounter refrigerators for medical, pharmaceutical and laboratory applications harness the power of solid state technology to deliver precise temperature control.

For additional product information, request form# 8850.



Item number	Door configuration	Cubic capacity cu ft (L)	Width in (cm)	Depth in (cm)	Height in (cm)	Voltage	Approx. ship wt lb (kg)	Net price
TEREF6-00	Solid	5.5 (156)	23.60 (59.9)	27.00 (68.6)	32.00 (81.3)	115/60	182 (83)	\$2,300
TEREF6-GD	Glass	5.5 (156)	23.60 (59.9)	27.00 (68.6)	32.00 (81.3)	115/60	182 (83)	\$2,475

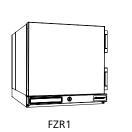
TEREF6 accessories

Item number	Description	Net price
01332170	Slide-out basket (1)	\$210
01332196	Anti-tip/seismic bracket	\$210
01332188	Casters (set of 4)	\$120
01332089	Leveling legs (set of 4)	\$10

FZR1 and FZR2 countertop freezers

Medical-grade forced air countertop freezers with external temperature display in F or C, integral high/low alarming and epoxy-coated shelving. Stainless steel construction on interior/exterior.

For additional product information, request form# 6860 for FZR1 or 6865 for FZR2.





Item number	Cubic capacity cu ft (L)	Width in (cm)	Depth in (cm)	Height in (cm)	Voltage	Approx. ship wt lb (kg)	List price
FZR1	0.6 (16)	18.60 (47.2)	24.00 (61.0)	17.93 (45.5)	115/60	108 (49)	\$5,450
FZR2	1.6 (44)	18.60 (47.2)	24.00 (61.0)	27.93 (70.9)	115/60	126 (57)	\$5,800

FZR1 and FZR2 factory-installed options

Description	List price
Factory-installed keypad locking system (must be specified at time of order)	\$710

FZR1 and FZR2 accessories

Item number	Description	Net price
00112185	Temperature alarm with dry contacts for remote alarming	\$310
00168674	Temperature surveillance module (includes alarm, 6.00" (15.24 cm) chart recorder, remote contacts)	\$1,010
00969931	Organizing bins, set of 6	\$45
00969956	Additional shelf (1)	\$45
00959296	Glycerine, 16 oz	\$30
00969949	Wall mount kit	\$305
01111947	Casters (set of 4)	\$175
01184845	Pedestal, 2.00" (5.08 cm)	\$280
01025899	Pedestal, fan-assist, 4.50" (11.43 cm)	\$200
01025881	Pedestal, 12.00" (30.5 cm)	\$200
01100742	Stacking kit (countertop on countertop)	\$285
01100759	Stacking kit (countertop on Performance Plus undercounter)	\$285
01142363	Stacking kit (countertop on REF/FZR Series (Legacy) undercounter)	\$285
01092022	NO/NC dry contacts for connection to remote alarm systems	\$20

FZR4P and FZR5P Performance Plus undercounter freezers

Medical-grade -20 C (-4 F), undercounter freezers, freestanding or stackable, with external temperature display in F or C, integral alarming and 2 epoxy-coated shelves. Stainless steel construction on interior/exterior. For undercounter applications: model FZR4P fits below 34.00" (86.4 cm) ADA-compatible counter and model FZR5P fits below a standard 36.00" (91.4 cm) high counter. Right-hinged or left-hinged door must be specified at time of order.

For additional product information, request form# 6465 for FZR4P, 6470 for FZR5P, 6515 for FZR4P-T, or 6520 for FZR5P-T.



·Z	К	5	Ρ

Item number	Cubic capacity cu ft (L)	Width in (cm)	Depth in (cm)	Height in (cm)	Voltage	Approx. ship wt lb (kg)	List price
FZR4P	3.9 (110)	23.75 (60.3)	27.00 (68.6)	31.38 (79.7)	115/60	205 (93)	\$7,255
FZR5P	4.5 (127)	23.75 (60.3)	27.00 (68.6)	34.00 (86.4)	115/60	205 (93)	\$7,255
7" LCD touchscreen	n display						
FZR4P-T	3.9 (110)	23.75 (60.3)	27.00 (68.6)	31.38 (79.7)	115/60	205 (93)	\$8,540
FZR5P-T	4.5 (127)	23.75 (60.3)	27.00 (68.6)	34.00 (86.4)	115/60	205 (93)	\$8,540

FZR4P/T and FZR5P/T factory-installed options

Description	List price
Keypad and electronic lock for LED controls	\$710
Keypad and electronic lock for touchscreen models	\$405

FZR4P/T and FZR5P/T accessories

Item number	Description	Net price
00112185	Temperature alarm with dry contacts for remote alarming	\$310
00168674	Temperature surveillance module (includes alarm, 6.00" (15.24 cm) chart recorder, remote contacts)	\$1,010
01054006	Stacking kit (Performance Plus on Performance Plus)	\$275
01067172	Stacking kit (REF/FZR Series on Performance Plus)	\$285
01059120	Pedestal base, 23.75" wide x 24.00" deep x 17.00" high (60.3 x 61.0 x 43.2 cm), stainless	\$435
01059104	Seismic bracket kit	\$185
00153700	Wall mount kit	\$220
00959296	Glycerine, 16 oz	\$30
01059112	Extra key	\$15
01059096	Universal ADC-compatible bracket (for all medication dispensing system locks)	\$60
01053644	Drawer accessory kit (1 drawer, glide hardware, flush front panel)	\$155
01067750	Drawer accessory kit (2 drawers, glide hardware, flush front panel)	\$210
01059484	Epoxy-coated shelf (1)	\$70
01053636	Casters (set of 4 with spacers)	\$130
01092022	NO/NC dry contacts for connection to remote alarm systems (LED controls only; dry contacts standard on touchscreen models)	\$20

FZR5PLP-T Performance Plus undercounter plasma freezer

High performance -30 C (-22 F), undercounter plasma freezer, freestanding or stackable, with 7" LCD touchscreen user interface with integral data and event logging. Stainless steel construction on interior/exterior with interior LED lighting. For undercounter applications: fits below a standard 36.00" (91.4 cm) high counter. Right-hinged or left-hinged door must be specified at time of order. Two full extension stainless drawers standard. Includes separate temperature surveillance module with audible/visual alarm, 7-day chart recorder and digital product temperature display. Meets AABB, FDA, ARC requirements.





Item number	Cubic capacity cu ft (L)	Width in (cm)	Depth in (cm)	Height in (cm)	Voltage	Approx. ship wt lb (kg)	List price
FZR5PLP-T	4.5 (127) (40) 300 ml plasma boxes	23.75 (60.3)	27.00 (68.6)	34.00 (86.4)	115/60	205 (93)	\$12,040

FZR5PLP-T factory-installed options

Description	List price
Keypad and electronic lock for plasma freezers	\$405

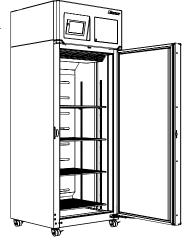
FZR5PLP-T accessories

Item number	Description	Net price
01054006	Stacking kit (Performance Plus on Performance Plus)	\$275
01067172	Stacking kit (REF/FZR Series on Performance Plus)	\$285
01059120	Pedestal base, 23.75" wide x 24.00" deep x 17.00" high (60.3 x 61.0 x 43.2 cm), stainless	\$435
01059104	Seismic bracket kit	\$185
00153700	Wall mount kit	\$220
00959296	Glycerine, 16 oz	\$30
01059112	Extra key	\$15
01059096	Universal ADC-compatible bracket (for all medication dispensing system locks)	\$60
01059484	Epoxy-coated shelf (1)	\$70
01053636	Casters (set of 4 with spacers)	\$130

FZR20-LB and FZR25-LB single door upright freezers for laboratory and pharmacy

Medical-grade -30 C laboratory and pharmacy freezers for critical product storage. Stainless steel interior/exterior with top temperature probe and 16 oz bottle of glycerine. Right-hinged, heavyduty, insulated stainless steel door with ADA-compliant full length locking handle (left-hinged door available – must be specified at time of order). External 7" touchscreen LCD user interface with integral data and event logging, user-programmable temperature display and integral alarming functions. 4 epoxy-coated shelves standard.

For additional product information, request form# 8065 for FZR20 and 8070 for FZR25.



FZR20-LB

Item number	Cubic capacity cu ft (L)	Width in (cm)	Depth in (cm)	Height in (cm)	Voltage	Storage system	Approx. ship wt lb (kg)	List price
FZR20-LB	19.7 (558)	29.75 (75.6)	30.50 (77.5)	79.50 (201.9)	115/60	4 shelves	440 (200)	Contact factory
FZR25-LB	24.6 (697)	29.75 (75.6)	36.50 (92.7)	79.50 (201.9)	115/60	4 shelves	470 (213)	Contact factory

FZR20-LB and FZR25-LB options

Description	List price
Keypad and electronic lock	\$525

FZR20-LB and FZR25-LB accessories

Item number	Description	Net price
01007004	Replacement CRS (Complete Refrigeration System) module	\$2,620
00927251	Additional shelves (2), FZR20-LB	\$130
00927269	Additional shelves (2), FZR25-LB	\$130
00927202	Pyxis® compatible door bracket	\$155
00978296	medDISPENSE® compatible door bracket	\$155
00966432	Omnicell® compatible door bracket	\$155
00927194	Wall bracket kit, seismic anchoring	\$120
01140458	Replacement "quick-connect" RTD probe with ISO 17025 certificate of traceable calibration	\$235

FZR20 and FZR25 single door upright freezers for plasma

Plasma freezers meet AABB and FDA requirements for storage of blood plasma at -30 C. Stainless steel interior/exterior with top and bottom temperature probes and 16 oz bottle of glycerine. Right-hinged, heavy-duty, insulated stainless steel door with ADA-compliant full length locking handle (left-hinged door available – must be specified at time of order). External 7" touchscreen LCD user interface with integral data and event logging, user-programmable temperature display and integral alarming functions. 6.00" (15.24 cm) chart recorder and 8 stainless steel, full-extension drawers standard.

For additional product information, request form# 8075 for FZR20 and 8080 for FZR25.



Item number	Cubic capacity cu ft (L)	Width in (cm)	Depth in (cm)	Height in (cm)	Voltage	Storage system	Approx. ship wt lb (kg)	List price
FZR20-PL	19.7 (558) 352 FFP¹ cartons (5"x8"x1.13")	29.75 (75.6)	30.50 (77.5)	79.50 (201.9)	115/60	8 drawers	555 (252)	Contact factory
FZR25-PL	24.6 (697) 472 FFP¹ cartons (5"x8"x1.13")	29.75 (75.6)	36.50 (92.7)	79.50 (201.9)	115/60	8 drawers	615 (279)	Contact factory

¹ Fresh frozen plasma.

FZR20-PL and FZR25-PL factory-installed options

Description	List price
Keypad and electronic lock	\$525

FZR20-PL and FZR25-PL accessories

Item number	Description	Net price
01007004	Replacement CRS (Complete Refrigeration System) module	\$2,620
00927194	Wall bracket kit, seismic anchoring	\$120
01140458	Replacement "quick-connect" RTD probe with ISO 17025 certificate of traceable calibration	\$235

Ice and water dispensers

Follett ice and water dispensers are chosen by more healthcare facilities than any other brand for good reason. We offer the industry's largest selection, with more than 30 sizes and configurations to meet the needs of virtually any application. Designed specifically for healthcare, Follett dispensers offer 12, 25, 50 or 90 lb of storage in attractive, space-saving cabinets, with customer-valued features, exceptional reliability, and after-the-sale service and support.

Warranty

Symphony Plus™ ice and water dispensers

Follett Products, LLC warrants to the original end user that all parts shall be free from defects in material and workmanship under normal use and service for a period of 3 years from the date of installation. Date of installation shall not exceed 90 days from date of shipment. Parts and labor for repair within this 3 year period are covered under this warranty. For products sold outside of the U.S., the labor warranty will apply only to equipment sold and serviced through a Follett Authorized Distributor in its designated territory.

The compressor shall be covered for an additional 2 years (parts only), for a total of 5 years from the date of installation.

WARRANTY CONDITIONS

- Warranty labor must be performed by the local Follett authorized service provider.
- The equipment has been installed and operated in compliance with instructions provided by Follett.
- Customer has documented record of preventive maintenance and cleaning of the machine every 6 months according to the instructions in the dispenser Installation, Operations and Service Manual.
- Malfunctions or damage due to alterations, improper operation, outdoor use, neglect, vandalism, fire, acts of God, or any situation beyond the control of Follett are expressly excluded from this warranty.
- Follett reserves the right to require that any parts covered under this warranty be returned to Follett prepaid and verified as defective upon examination.
- Any damages resulting from shipment of the unit are expressly excluded. Follett advises customers to carefully examine all shipments prior to acceptance and note all potential damage concerns on the appropriate shipping papers.
- Excess labor charges resulting from security clearance procedures, safety training, travel time greater than one hour or 50 miles (80 km), premium time labor; after hours, weekends, holidays, etc., will not be covered by Follett Products, LLC and are the responsibility of the equipment owner.

This warranty is expressly made in lieu of other warranties, expressed or implied, including any implied warranty of merchantability or fitness for a particular purpose except as provided in the warranty with respect to defects in material and workmanship. Follett Products, LLC will not be liable for any consequential damages, expenses, connecting or disconnecting charges, or any losses or damages resulting from a defect of the machine. Questions concerning this warranty should be directed to Follett Products, LLC, technical service at +1 (877) 612-5086 or +1 (610) 252-7301.

Symphony Plus ice and water dispensers – 12 series

Countertop and wall mount ice and water dispensers with 12 lb (5.4 kg) of storage. Integral ice machine produces up to 425 lb (193.0 kg) of ice per day. Stainless steel cabinet with accent trim. Water station included. . Choose appropriate item number for SensorSAFE™ infrared dispensing or lever dispensing. Wall mount models only available with SensorSAFE infrared dispensing.

For additional information request form# 6620 for 12CI models, 6625 for 12HI models, or 6940 for E12CI and C12CI models.





Countertop with integral Wall mount with integral ice machine ice machine (SensorSAFE dispensing only)

Item number	Configuration	Width in (cm)	Depth in (cm)	Height in (cm)	Condenser	Ice machine location	Voltage	Approx. ship wt lb (kg)	List price
12 series with	SensorSAFE in	frared dispo	ensing						
12CI425A-S ¹	Countertop	16.12 (40.9)	23.50 (59.7)	32.50 (82.6)	air-cooled	integral	115/60/1	199 (90)	\$8,105
12HI425A-S0-00	Wall mount ²	16.12 (40.9)	23.50 (59.7)	32.50 (82.6)	air-cooled	integral	115/60/1	199 (90)	\$10,285
12HI425A-S0-DP	Wall mount ²	16.12 (40.9)	23.50 (59.7)	32.50 (82.6)	air-cooled	integral	115/60/1	199 (90)	\$10,595

12 series with lever dispensing 12CI425A-L1 Countertop 16.12 (40.9) 23.50 (59.7) 32.50 (82.6) 115/60/1 179 (81) air-cooled integral \$8,105

Symphony Plus ice-only dispensers – 12 series

Countertop ice dispensers with 12 lb (5.4 kg) of storage. Ice-only; no water. Integral ice machine produces up to 425 lb (193.0 kg) of ice per day. Stainless steel cabinet with accent trim. Choose appropriate item number for SensorSAFE infrared dispensing or lever dispensing.

For additional product information, request form# 6620 for 12Cl models or 6940 for E12Cl and C12CI models.



Countertop with integral ice machine

Item number	Configuration	Width in (cm)	Depth in (cm)	Height in (cm)	Condenser	Ice machine location	Voltage	Approx. ship wt lb (kg)	List price
12 series ice-c	only with Senso	rSAFE infra	red dispens	sing					
12CI425A-SI ¹	Countertop	16.12 (40.9)	23.50 (59.7)	32.50 (82.6)	air-cooled	integral	115/60/1	199 (90)	\$8,105

12 series ice-only with lever dispensing

12Cl425A-Ll ¹	Countertop	16.12 (40.9)	23.50 (59.7)	32.50 (82.6)	air-cooled	integral	115/60/1	199 (90)	\$8,105
--------------------------	------------	--------------	--------------	--------------	------------	----------	----------	----------	---------

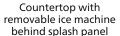
¹ Model also available in 230/50 or 220/60 electrical configurations. Integral ice machine produces 410 lb (186.1 kg) of ice per day. Add \$200 to list price. Use prefix "E" for 230/50 or "C" for 220/60. Example: E12CI425A-S or C12CI425A-S. Models not for use in the United States. Available accessories are listed on page 24.

¹ Model also available in 230/50 or 220/60 electrical configurations. Integral ice machine produces 410 lb (186.1 kg) of ice per day. Add \$200 to list price. Use prefix "E" for 230/50 or "C" for 220/60. Example: E12CI425A-S or C12CI425A-S. Models not for use in the United States. 2 12HI425A-S0-DP wall mount unit configured with drain pan. 12HI425A-S0-00 wall mount unit configured without drain pan.

Available accessories are listed on page 24.

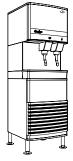
Symphony Plus ice and water dispensers with removable ice machine – 25 and 50 series







Wall mount with removable ice machine behind splash panel



Freestanding with removable ice machine in base

Countertop, freestanding and wall mount ice and water dispensers with 25 lb (11.3 kg) or 50 lb (22.7 kg) of storage. Removable icemaking module produces up to 425 lb (193.0 kg) of ice per day. Stainless steel cabinet with accent trim. Water station included. Choose appropriate item number for SensorSAFE infrared dispensing or lever dispensing. Wall mount models only available with SensorSAFE infrared dispensing.

For additional product information, request form# 6630 for 25CI and 50CI models, 6635 for 25HI and 50HI models, 6650 for 25FB and 50FB models, or 7090 for E25Cl and E25Cl and C25Cl and C50Cl models.

Item number	Configuration	Width in (cm)	Depth in (cm)	Height in (cm)	Condenser	Ice machine location	Voltage	Approx. ship wt lb (kg)	List price
25 series with	SensorSAFE	infrared dis	spensing						
25CI425A-S ¹	Countertop	21.00 (53.3)	24.00 (61.0)	36.00 (91.4)	air-cooled	behind splash panel	115/60/1	226 (103)	\$11,180
25CI425W-S	Countertop	21.00 (53.3)	24.00 (61.0)	36.00 (91.4)	water-cooled	behind splash panel	115/60/1	226 (103)	\$11,180
25HI425A-S0-00	Wall mount 2	21.50 (54.6)	24.50 (62.2)	36.50 (92.7)	air-cooled	behind splash panel	115/60/1	255 (116)	\$13,215
25HI425A-S0-DP	Wall mount 2	21.50 (54.6)	24.50 (62.2)	36.50 (92.7)	air-cooled	behind splash panel	115/60/1	255 (116)	\$13,790
25FB425A-S	Freestanding ³	21.00 (53.3)	24.75 (62.9)	62.88 (159.7)	air-cooled	base mounted	115/60/1	230 (105)	\$12,250
25FB425W-S	Freestanding ³	21.00 (53.3)	24.75 (62.9)	62.88 (159.7)	water-cooled	base mounted	115/60/1	230 (105)	\$12,250
25 series with	ı lever dispen	sing							
25CI425A-L ¹	Countertop	21.00 (53.3)	24.00 (61.0)	36.00 (91.4)	air-cooled	behind splash panel	115/60/1	226 (103)	\$11,180
25CI425W-L	Countertop	21.00 (53.3)	24.00 (61.0)	36.00 (91.4)	water-cooled	behind splash panel	115/60/1	226 (103)	\$11,180
25FB425A-L	Freestanding ³	21.00 (53.3)	24.75 (62.9)	62.88 (159.7)	air-cooled	base mounted	115/60/1	230 (105)	\$12,250
25FB425W-L	Freestanding ³	21.00 (53.3)	24.75 (62.9)	62.88 (159.7)	water-cooled	base mounted	115/60/1	230 (105)	\$12,250
50 series with	n SensorSAFE	infrared di	spensina						
50CI425A-S ¹	Countertop	21.00 (53.3)	24.00 (61.0)	40.00 (101.6)	air-cooled	behind splash panel	115/60/1	226 (103)	\$11,990
50CI425W-S	Countertop	21.00 (53.3)	24.00 (61.0)	40.00 (101.6)	water-cooled	behind splash panel	115/60/1	226 (103)	\$11,990
50HI425A-S0-00	Wall mount ²	21.50 (54.6)	24.50 (62.2)	40.50 (102.9)	air-cooled	behind splash panel	115/60/1	255 (116)	\$14,115
50HI425A-S0-DP	Wall mount ²	21.50 (54.6)	24.50 (62.2)	40.50 (102.9)	air-cooled	behind splash panel	115/60/1	255 (116)	\$14,700
50FB425A-S	Freestanding ³	21.00 (53.3)	24.75 (62.9)	66.88 (169.9)	air-cooled	base mounted	115/60/1	230 (105)	\$13,170
50FB425W-S	Freestanding ³	21.00 (53.3)	24.75 (62.9)	66.88 (169.9)	water-cooled	base mounted	115/60/1	230 (105)	\$13,170
50 series with	ı lever dispen	sing							
50CI425A-L ¹	Countertop	21.00 (53.3)	24.00 (61.0)	40.00 (101.6)	air-cooled	behind splash panel	115/60/1	226 (103)	\$11,990
50CI425W-L	Countertop	21.00 (53.3)	24.00 (61.0)	40.00 (101.6)	water-cooled	behind splash panel	115/60/1	226 (103)	\$11,990
50FB425A-L	Freestanding ³	21.00 (53.3)	24.75 (62.9)	66.88 (169.9)	air-cooled	base mounted	115/60/1	230 (105)	\$13,170
50FB425W-L	Freestanding ³	21.00 (53.3)	24.75 (62.9)	66.88 (169.9)	water-cooled	base mounted	115/60/1	230 (105)	\$13,170

Model also available in 230/50 or 220/60 electrical configurations. Integral ice machine produces 410 lb (186.1 kg) of ice per day. Add \$200 to list price. Use prefix "E" for 230/50 or "C" for 220/60. Example: E12Cl425A-S or C12Cl425A-S. Models not for use in the United States.

Available accessories are listed on page 24.

² 25HI425A-S0-DP and 50HI425A-S0-DP wall mount units configured with drain pan. 25HI425A-S0-00 and 50HI425A-S0-00 wall mount units configured without drain pan.

³ Freestanding models include 6.00" (15.24 cm) adjustable legs.

Symphony Plus series ice-only dispensers – 25 and 50 series

Countertop ice dispensers with 25 lb (11.3 kg) or 50 lb (22.7 kg) of storage. Integral ice machine produces up to 425 lb (193.0 kg) of ice per day. Stainless steel cabinet with accent trim. Choose appropriate item number for SensorSAFE infrared dispensing or lever dispensing.

For additional product information, request form# 6630 for 25Cl and 50Cl models, 6635 for 25Hl and 50HI models, or 7090 for E25CI and E50CI and C25CI and C50CI models.



Countertop with integral ice machine

25Cl425W-SI Countertop 21.00 (53.3) 24.00 (61.0) 36.00 (91.4) water-cooled behind splash panel 115/60/1 226 (103) \$11,1 25Hl425A-SI-00 Wall mount ² 21.50 (54.6) 24.50 (62.2) 36.50 (92.7) air-cooled behind splash panel 115/60/1 255 (116) \$13,2 25Hl425A-SI-DP Wall mount ² 21.50 (54.6) 24.50 (62.2) 36.50 (92.7) air-cooled behind splash panel 115/60/1 255 (116) \$13,7 25Hl425A-SI-DP Wall mount ² 21.00 (53.3) 24.00 (61.0) 36.00 (91.4) air-cooled behind splash panel 115/60/1 226 (103) \$11,1 25Cl425W-LI Countertop 21.00 (53.3) 24.00 (61.0) 36.00 (91.4) water-cooled behind splash panel 115/60/1 226 (103) \$11,1 25Cl425W-LI Countertop 21.00 (53.3) 24.00 (61.0) 40.00 (101.6) air-cooled behind splash panel 115/60/1 226 (103) \$11,1 25Cl425W-SI Countertop 21.00 (53.3) 24.00 (61.0) 40.00 (101.6) water-cooled behind splash panel 115/60/1 226 (103) \$11,5 50Cl425W-SI Countertop 21.00 (53.3) 24.00 (61.0) 40.00 (101.6) water-cooled behind splash panel 115/60/1 226 (103) \$11,5 50Hl425A-SI-00 Wall mount ² 21.50 (54.6) 24.50 (62.2) 40.50 (102.9) air-cooled behind splash panel 115/60/1 255 (116) \$14,7 50 Series ice-only with lever dispensing	Item number	Configuration	Width in (cm)	Depth in (cm)	Height in (cm)	Condenser	Ice machine location	Voltage	Approx. ship wt lb (kg)	List price			
25Cl425W-SI Countertop 21.00 (53.3) 24.00 (61.0) 36.00 (91.4) water-cooled behind splash panel 115/60/1 226 (103) \$11,1 25Hl425A-SI-DO Wall mount ² 21.50 (54.6) 24.50 (62.2) 36.50 (92.7) air-cooled behind splash panel 115/60/1 255 (116) \$13,2 25Hl425A-SI-DP Wall mount ² 21.50 (54.6) 24.50 (62.2) 36.50 (92.7) air-cooled behind splash panel 115/60/1 255 (116) \$13,7 25 Series ice-only with lever dispensing 25Cl425A-Ll ¹ Countertop 21.00 (53.3) 24.00 (61.0) 36.00 (91.4) air-cooled behind splash panel 115/60/1 226 (103) \$11,1 25Cl425W-Ll Countertop 21.00 (53.3) 24.00 (61.0) 36.00 (91.4) water-cooled behind splash panel 115/60/1 226 (103) \$11,1 25Cl425W-Ll Countertop 21.00 (53.3) 24.00 (61.0) 40.00 (101.6) air-cooled behind splash panel 115/60/1 226 (103) \$11,5 50Cl425W-SI Countertop 21.00 (53.3) 24.00 (61.0) 40.00 (101.6) water-cooled behind splash panel 115/60/1 226 (103) \$11,5 50Hl425A-SI-DO Wall mount ² 21.50 (54.6) 24.50 (62.2) 40.50 (102.9) air-cooled behind splash panel 115/60/1 255 (116) \$14,7 50 Series ice-only with lever dispensing	25 series ice-	25 series ice-only with SensorSAFE infrared dispensing											
25Hl425A-SI-00 Wall mount ² 21.50 (54.6) 24.50 (62.2) 36.50 (92.7) air-cooled behind splash panel 115/60/1 255 (116) \$13,7 25Hl425A-SI-DP Wall mount ² 21.50 (54.6) 24.50 (62.2) 36.50 (92.7) air-cooled behind splash panel 115/60/1 255 (116) \$13,7 25 series ice-only with lever dispensing 25Cl425A-Ll ¹ Countertop 21.00 (53.3) 24.00 (61.0) 36.00 (91.4) air-cooled behind splash panel 115/60/1 226 (103) \$11,1 25Cl425W-Ll Countertop 21.00 (53.3) 24.00 (61.0) 36.00 (91.4) water-cooled behind splash panel 115/60/1 226 (103) \$11,1 50 series ice-only with SensorSAFE infrared dispensing 50Cl425A-Sl ¹ Countertop 21.00 (53.3) 24.00 (61.0) 40.00 (101.6) air-cooled behind splash panel 115/60/1 226 (103) \$11,5 50Cl425W-Sl Countertop 21.00 (53.3) 24.00 (61.0) 40.00 (101.6) water-cooled behind splash panel 115/60/1 226 (103) \$11,5 50Hl425A-Sl-00 Wall mount ² 21.50 (54.6) 24.50 (62.2) 40.50 (102.9) air-cooled behind splash panel 115/60/1 255 (116) \$14,7 50 series ice-only with lever dispensing	25CI425A-SI ¹	Countertop	21.00 (53.3)	24.00 (61.0)	36.00 (91.4)	air-cooled	behind splash panel	115/60/1	226 (103)	\$11,180			
25 series ice-only with lever dispensing 25Cl425A-Ll¹ Countertop 21.00 (53.3) 24.00 (61.0) 36.00 (91.4) air-cooled behind splash panel 115/60/1 226 (103) \$11,1 25Cl425W-Ll Countertop 21.00 (53.3) 24.00 (61.0) 36.00 (91.4) water-cooled behind splash panel 115/60/1 226 (103) \$11,1 50 series ice-only with SensorSAFE infrared dispensing 50Cl425A-Sl¹ Countertop 21.00 (53.3) 24.00 (61.0) 40.00 (101.6) air-cooled behind splash panel 115/60/1 226 (103) \$11,5 50Cl425W-Sl Countertop 21.00 (53.3) 24.00 (61.0) 40.00 (101.6) water-cooled behind splash panel 115/60/1 226 (103) \$11,5 50Hl425A-Sl-O0 Wall mount² 21.50 (54.6) 24.50 (62.2) 40.50 (102.9) air-cooled behind splash panel 115/60/1 255 (116) \$14,7 50 series ice-only with lever dispensing	25CI425W-SI	Countertop	21.00 (53.3)	24.00 (61.0)	36.00 (91.4)	water-cooled	behind splash panel	115/60/1	226 (103)	\$11,180			
25 series ice-only with lever dispensing 25Cl425A-Ll¹ Countertop 21.00 (53.3) 24.00 (61.0) 36.00 (91.4) air-cooled behind splash panel 115/60/1 226 (103) \$11,1 25Cl425W-Ll Countertop 21.00 (53.3) 24.00 (61.0) 36.00 (91.4) water-cooled behind splash panel 115/60/1 226 (103) \$11,1 50 series ice-only with SensorSAFE infrared dispensing 50Cl425A-Sl¹ Countertop 21.00 (53.3) 24.00 (61.0) 40.00 (101.6) air-cooled behind splash panel 115/60/1 226 (103) \$11,5 50Cl425W-Sl Countertop 21.00 (53.3) 24.00 (61.0) 40.00 (101.6) water-cooled behind splash panel 115/60/1 226 (103) \$11,5 50Hl425A-Sl-O0 Wall mount² 21.50 (54.6) 24.50 (62.2) 40.50 (102.9) air-cooled behind splash panel 115/60/1 255 (116) \$14,7 50 series ice-only with lever dispensing	25HI425A-SI-00	Wall mount ²	21.50 (54.6)	24.50 (62.2)	36.50 (92.7)	air-cooled	behind splash panel	115/60/1	255 (116)	\$13,215			
25Cl425A-Ll ¹ Countertop 21.00 (53.3) 24.00 (61.0) 36.00 (91.4) air-cooled behind splash panel 115/60/1 226 (103) \$11,1 25Cl425W-Ll Countertop 21.00 (53.3) 24.00 (61.0) 36.00 (91.4) water-cooled behind splash panel 115/60/1 226 (103) \$11,1 50 series ice-only with SensorSAFE infrared dispensing 50Cl425A-Sl ¹ Countertop 21.00 (53.3) 24.00 (61.0) 40.00 (101.6) air-cooled behind splash panel 115/60/1 226 (103) \$11,5 50Cl425W-Sl Countertop 21.00 (53.3) 24.00 (61.0) 40.00 (101.6) water-cooled behind splash panel 115/60/1 226 (103) \$11,5 50Cl425W-Sl Countertop 21.00 (53.3) 24.00 (61.0) 40.00 (101.6) water-cooled behind splash panel 115/60/1 226 (103) \$11,5 50Hl425A-Sl-00 Wall mount ² 21.50 (54.6) 24.50 (62.2) 40.50 (102.9) air-cooled behind splash panel 115/60/1 255 (116) \$14,1 50 series ice-only with lever dispensing	25HI425A-SI-DP	Wall mount ²	21.50 (54.6)	24.50 (62.2)	36.50 (92.7)	air-cooled	behind splash panel	115/60/1	255 (116)	\$13,790			
25Cl425W-LI Countertop 21.00 (53.3) 24.00 (61.0) 36.00 (91.4) water-cooled behind splash panel 115/60/1 226 (103) \$11,10 (103.4) \$11,10 (103.	25 series ice-	only with leve	er dispensir	ng									
50 series ice-only with SensorSAFE infrared dispensing 50Cl425A-Sl¹ Countertop 21.00 (53.3) 24.00 (61.0) 40.00 (101.6) air-cooled behind splash panel 115/60/1 226 (103) \$11,5 50Cl425W-Sl Countertop 21.00 (53.3) 24.00 (61.0) 40.00 (101.6) water-cooled behind splash panel 115/60/1 226 (103) \$11,5 50Hl425A-Sl-00 Wall mount² 21.50 (54.6) 24.50 (62.2) 40.50 (102.9) air-cooled behind splash panel 115/60/1 255 (116) \$14,7 50 series ice-only with lever dispensing	25CI425A-LI ¹	Countertop	21.00 (53.3)	24.00 (61.0)	36.00 (91.4)	air-cooled	behind splash panel	115/60/1	226 (103)	\$11,180			
50Cl425A-Sl¹ Countertop 21.00 (53.3) 24.00 (61.0) 40.00 (101.6) air-cooled behind splash panel 115/60/1 226 (103) \$11,9 50Cl425W-Sl Countertop 21.00 (53.3) 24.00 (61.0) 40.00 (101.6) water-cooled behind splash panel 115/60/1 226 (103) \$11,9 50Hl425A-Sl-00 Wall mount² 21.50 (54.6) 24.50 (62.2) 40.50 (102.9) air-cooled behind splash panel 115/60/1 255 (116) \$14,1 50Hl425A-Sl-DP Wall mount² 21.50 (54.6) 24.50 (62.2) 40.50 (102.9) air-cooled behind splash panel 115/60/1 255 (116) \$14,7 50 series ice-only with lever dispensing	25CI425W-LI	Countertop	21.00 (53.3)	24.00 (61.0)	36.00 (91.4)	water-cooled	behind splash panel	115/60/1	226 (103)	\$11,180			
50Cl425W-SI Countertop 21.00 (53.3) 24.00 (61.0) 40.00 (101.6) water-cooled behind splash panel behind splash panel 115/60/1 226 (103) \$11,9 50Hl425A-SI-00 Wall mount ² 21.50 (54.6) 24.50 (62.2) 40.50 (102.9) air-cooled behind splash panel 115/60/1 255 (116) \$14,1 50Hl425A-SI-DP Wall mount ² 21.50 (54.6) 24.50 (62.2) 40.50 (102.9) air-cooled behind splash panel 115/60/1 255 (116) \$14,7 50 series ice-only with lever dispensing	50 series ice-o	only with Sen	sorSAFE in	frared disp	ensing								
50HI425A-SI-00 Wall mount ² 21.50 (54.6) 24.50 (62.2) 40.50 (102.9) air-cooled behind splash panel 115/60/1 255 (116) \$14,1 50HI425A-SI-DP Wall mount ² 21.50 (54.6) 24.50 (62.2) 40.50 (102.9) air-cooled behind splash panel 115/60/1 255 (116) \$14,7 50 series ice-only with lever dispensing	50CI425A-SI ¹	Countertop	21.00 (53.3)	24.00 (61.0)	40.00 (101.6)	air-cooled	behind splash panel	115/60/1	226 (103)	\$11,990			
50HI425A-SI-DP Wall mount ² 21.50 (54.6) 24.50 (62.2) 40.50 (102.9) air-cooled behind splash panel 115/60/1 255 (116) \$14,7 50 series ice-only with lever dispensing	50CI425W-SI	Countertop	21.00 (53.3)	24.00 (61.0)	40.00 (101.6)	water-cooled	behind splash panel	115/60/1	226 (103)	\$11,990			
50 series ice-only with lever dispensing	50HI425A-SI-00	Wall mount ²	21.50 (54.6)	24.50 (62.2)	40.50 (102.9)	air-cooled	behind splash panel	115/60/1	255 (116)	\$14,115			
, , ,	50HI425A-SI-DP	Wall mount ²	21.50 (54.6)	24.50 (62.2)	40.50 (102.9)	air-cooled	behind splash panel	115/60/1	255 (116)	\$14,700			
50Cl425A-Ll ¹ Countertop 21.00 (53.3) 24.00 (61.0) 40.00 (101.6) air-cooled behind splash panel 115/60/1 226 (103) \$11,5	50 series ice-	only with leve	er dispensir	ng									
	50CI425A-LI ¹	Countertop	21.00 (53.3)	24.00 (61.0)	40.00 (101.6)	air-cooled	behind splash panel	115/60/1	226 (103)	\$11,990			
50Cl425W-LI Countertop 21.00 (53.3) 24.00 (61.0) 40.00 (101.6) water-cooled behind splash panel 115/60/1 226 (103) \$11,9	50CI425W-LI	Countertop	21.00 (53.3)	24.00 (61.0)	40.00 (101.6)	water-cooled	behind splash panel	115/60/1	226 (103)	\$11,990			

¹ Model also available in 230/50 or 220/60 electrical configurations. Integral ice machine produces 410 lb (186.1 kg) of ice per day. Add \$200 to list price. Use prefix "E" for 230/50 or "C" for 220/60. Example: E12Cl425A-S or C12Cl425A-S. Models not for use in the United States.

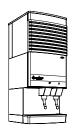
Available accessories are listed on page 24.

² 25HI425A-SI-DP and 50HI425A-SI-DP wall mount units configured with drain pan and 25HI425A-SI-00 and 50HI425A-SI-00 wall mount units configured without drain pan.

Symphony Plus ice and water dispensers with removable ice machine – 110 series

Countertop and freestanding ice and water dispensers with 90 lb (40.8 kg) of storage. Removable icemaking module produces up to 425 lb (193.0 kg) of ice per day. Stainless steel cabinet with accent trim. Water station included. Choose appropriate item number for SensorSAFE infrared dispensing or lever dispensing.

For additional product information, request form# 6655 for 110CT models or 6670 for 110FB models.





Countertop with top mounted Freestanding with removable removable ice machine

ice machine in base

Configuration	Width in (cm)	Depth in (cm)	Height in (cm)	Condenser	Ice machine location	Voltage	Approx. ship wt lb (kg)	List price
ith SensorSAF	E infrared d	ispensing						
Countertop	25.00 (63.5)	29.00 (73.7)	53.00 (134.6)	air-cooled	top mounted	115/60/1	290 (132)	\$17,385
Countertop	25.00 (63.5)	29.00 (73.7)	53.00 (134.6)	water-cooled	top mounted	115/60/1	290 (132)	\$17,385
Freestanding 1	25.00 (63.5)	28.25 (71.8)	68.12 (173.0)	air-cooled	base mounted	115/60/1	290 (132)	\$19,165
Freestanding 1	25.00 (63.5)	28.25 (71.8)	68.12 (173.0)	water-cooled	base mounted	115/60/1	290 (132)	\$19,165
ith lever dispe	nsing							
Countertop	25.00 (63.5)	29.00 (73.7)	53.00 (134.6)	air-cooled	top mounted	115/60/1	290 (132)	\$17,385
Countertop	25.00 (63.5)	29.00 (73.7)	53.00 (134.6)	water-cooled	top mounted	115/60/1	290 (132)	\$17,385
Freestanding 1	25.00 (63.5)	28.25 (71.8)	68.12 (173.0)	air-cooled	base mounted	115/60/1	290 (132)	\$19,165
Freestanding 1	25.00 (63.5)	28.25 (71.8)	68.12 (173.0)	water-cooled	base mounted	115/60/1	290 (132)	\$19,165
	ith SensorSAF Countertop Countertop Freestanding 1 Freestanding 1 ith lever dispe Countertop Countertop Freestanding 1	Configuration in (cm) ith SensorSAFE infrared di Countertop 25.00 (63.5) Countertop 25.00 (63.5) Freestanding 1 25.00 (63.5) Freestanding 25.00 (63.5) ith lever dispensing Countertop 25.00 (63.5) Countertop 25.00 (63.5) Freestanding 25.00 (63.5) Freestanding 25.00 (63.5)	Configuration in (cm) in (cm) ith SensorSAFE infrared dispensing Countertop 25.00 (63.5) 29.00 (73.7) Countertop 25.00 (63.5) 29.00 (73.7) Freestanding¹ 25.00 (63.5) 28.25 (71.8) Freestanding¹ 25.00 (63.5) 28.25 (71.8) ith lever dispensing Countertop 25.00 (63.5) 29.00 (73.7) Countertop 25.00 (63.5) 29.00 (73.7) Freestanding¹ 25.00 (63.5) 29.00 (73.7) Freestanding¹ 25.00 (63.5) 28.25 (71.8)	Configuration in (cm) in (cm) in (cm) ith SensorSAFE infrared dispensing Countertop 25.00 (63.5) 29.00 (73.7) 53.00 (134.6) Countertop 25.00 (63.5) 29.00 (73.7) 53.00 (134.6) Freestanding¹ 25.00 (63.5) 28.25 (71.8) 68.12 (173.0) Freestanding¹ 25.00 (63.5) 28.25 (71.8) 68.12 (173.0) ith lever dispensing Countertop 25.00 (63.5) 29.00 (73.7) 53.00 (134.6) Countertop 25.00 (63.5) 29.00 (73.7) 53.00 (134.6) Freestanding¹ 25.00 (63.5) 29.00 (73.7) 53.00 (134.6) Freestanding¹ 25.00 (63.5) 28.25 (71.8) 68.12 (173.0)	Configuration in (cm) in (cm) in (cm) Condenser ith SensorSAFE infrared dispensing Countertop 25.00 (63.5) 29.00 (73.7) 53.00 (134.6) air-cooled Countertop 25.00 (63.5) 29.00 (73.7) 53.00 (134.6) water-cooled Freestanding 1 25.00 (63.5) 28.25 (71.8) 68.12 (173.0) air-cooled Freestanding 1 25.00 (63.5) 28.25 (71.8) 68.12 (173.0) water-cooled ith lever dispensing Countertop 25.00 (63.5) 29.00 (73.7) 53.00 (134.6) air-cooled Countertop 25.00 (63.5) 29.00 (73.7) 53.00 (134.6) water-cooled Freestanding 1 25.00 (63.5) 28.25 (71.8) 68.12 (173.0) air-cooled	Configuration in (cm) in (cm) in (cm) Condenser location ith SensorSAFE infrared dispensing Countertop 25.00 (63.5) 29.00 (73.7) 53.00 (134.6) air-cooled top mounted Countertop 25.00 (63.5) 29.00 (73.7) 53.00 (134.6) water-cooled top mounted Freestanding¹ 25.00 (63.5) 28.25 (71.8) 68.12 (173.0) air-cooled base mounted ith lever dispensing Countertop 25.00 (63.5) 29.00 (73.7) 53.00 (134.6) air-cooled top mounted Countertop 25.00 (63.5) 29.00 (73.7) 53.00 (134.6) water-cooled top mounted Freestanding¹ 25.00 (63.5) 29.00 (73.7) 53.00 (134.6) water-cooled top mounted Freestanding¹ 25.00 (63.5) 29.00 (73.7) 53.00 (134.6) water-cooled top mounted	Configuration in (cm) in (cm) in (cm) Condenser location Voltage ith SensorSAFE infrared dispensing Countertop 25.00 (63.5) 29.00 (73.7) 53.00 (134.6) air-cooled top mounted 115/60/1 Countertop 25.00 (63.5) 29.00 (73.7) 53.00 (134.6) water-cooled top mounted 115/60/1 Freestanding¹ 25.00 (63.5) 28.25 (71.8) 68.12 (173.0) air-cooled base mounted 115/60/1 Freestanding¹ 25.00 (63.5) 28.25 (71.8) 68.12 (173.0) water-cooled base mounted 115/60/1 ith lever dispensing Countertop 25.00 (63.5) 29.00 (73.7) 53.00 (134.6) air-cooled top mounted 115/60/1 Countertop 25.00 (63.5) 29.00 (73.7) 53.00 (134.6) water-cooled top mounted 115/60/1 Freestanding¹ 25.00 (63.5) 28.25 (71.8) 68.12 (173.0) air-cooled top mounted 115/60/1	Configuration in (cm) in (cm) in (cm) Condenser location Voltage lb (kg) ith SensorSAFE infrared dispensing Countertop 25.00 (63.5) 29.00 (73.7) 53.00 (134.6) air-cooled top mounted 115/60/1 290 (132) Countertop 25.00 (63.5) 29.00 (73.7) 53.00 (134.6) water-cooled top mounted 115/60/1 290 (132) Freestanding¹ 25.00 (63.5) 28.25 (71.8) 68.12 (173.0) water-cooled base mounted 115/60/1 290 (132) Freestanding¹ 25.00 (63.5) 29.00 (73.7) 53.00 (134.6) air-cooled top mounted 115/60/1 290 (132) ith lever dispensing Countertop 25.00 (63.5) 29.00 (73.7) 53.00 (134.6) air-cooled top mounted 115/60/1 290 (132) Countertop 25.00 (63.5) 29.00 (73.7) 53.00 (134.6) water-cooled top mounted 115/60/1 290 (132) Freestanding¹ 25.00 (63.5) 28.25 (71.8) 68.12 (173.0) air-cooled top mounted 115/60

¹ Freestanding models include 6.00" (15.24 cm) adjustable legs. Available accessories are listed on page 24.

Symphony Plus manual load ice and water dispensers - 110 series

Countertop manual fill ice and water dispensers with 110 lb (49.9 kg) of storage. Stainless steel cabinet with accent trim. Water station included. Choose appropriate item number for SensorSAFE infrared dispensing or lever dispensing.

For additional product information, request form# 6660.



Countertop, manual fill

Item number	Configuration	Width in (cm)	Depth in (cm)	Height in (cm)	Condenser	Ice machine location	Voltage	Approx. ship wt lb (kg)	List price
Manual fill 1	10 series with	SensorSAF	E infrared d	ispensing					
110CM-NI-S ¹	Countertop	25.00 (63.5)	28.25 (71.8)	34.75 (88.3)	N/A	N/A	115/60/1	138 (63)	\$5,545
Manual fill 1	10 series with	lever dispe	nsing						
110CM-NI-L ^{1,}	Countertop	25.00 (63.5)	28.25 (71.8)	34.75 (88.3)	N/A	N/A	115/60/1	138 (63)	\$5,545

¹ Manual fill configuration, not equipped with ice machine. Available accessories are listed on page 24.

Symphony Plus ice-only dispensers – 110 series

Countertop and freestanding ice dispensers with 90 lb (40.8 kg) of storage. Models equipped with integral ice machine produce up to 425 lb (193 kg) of ice per day. Stainless steel cabinet with accent trim. Water station not included. Choose appropriate item number for SensorSAFE infrared dispensing or lever dispensing, integral ice machine or manual fill and countertop or freestanding.

For additional product information, request form# 6655 for CT models, 6660 for CM models, or 6670 for FB models.







Countertop with top mounted removable ice machine

Freestanding with Countertop, manual fill removable ice machine in base

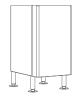
Item number	Configuration	Width in (cm)	Depth in (cm)	Height in (cm)	Condenser	Ice machine location	Voltage	Approx. ship wt lb (kg)	List price
110 series ice	e-only with Se	nsorSAFE in	frared dispe	ensing					
110CT425A-SI	Countertop	25.00 (63.5)	29.00 (73.7)	53.00 (134.6)	air-cooled	top mounted	115/60/1	290 (132)	\$17,385
110FB425A-SI	Freestanding	25.00 (63.5)	28.25 (71.8)	68.12 (173.0)	air-cooled	base mounted	115/60/1	290 (132)	\$19,165
110CM-NI-SI ¹	Countertop	25.00 (63.5)	28.25 (71.8)	34.75 (88.3)	N/A	N/A	115/60/1	138 (63)	\$5,545
110 series ico	e-only with lev	ver dispensir	ng						
110CT425A-LI	Countertop	25.00 (63.5)	29.00 (73.7)	53.00 (134.6)	air-cooled	top mounted	115/60/1	290 (132)	\$17,385
110FB425A-LI	Freestanding	25.00 (63.5)	28.25 (71.8)	68.12 (173.0)	air-cooled	base mounted	115/60/1	290 (132)	\$19,165
110CM-NI-LI 1	Countertop	25.00 (63.5)	28.25 (71.8)	34.75 (88.3)	N/A	N/A	115/60/1	138 (63)	\$5,545

¹ Manual fill configuration, not equipped with ice machine. Available accessories are listed on page 24.

Symphony Plus base stand options

Stainless steel base stand transforms Follett® countertop dispensers into freestanding dispensers. All bases include stainless steel exterior, and stainless legs with 6.00" (15.24 cm) adjustable flanged feet. Available with or without factory installed water filter system.

For additional product information, request form# 7010.





12 Series

25, 50, 110 Series

Item number	Description	List price
12BASE-00	Base for 12 CI Series, 17.50" (44.4 cm) W x 22.00" (55.9 cm) D x 33.00" (83.8 cm) H, ship wt 80 lb (36 kg)	\$1,335
12BASE-CF	12BASE-00 with standard capacity carbon filter system (00130229) installed	\$2,150
12BASE-HC	12BASE-00 with high capacity carbon filter system (00978957) installed	\$2,310
12BASE-CL	12BASE-00 with carbonless high capacity filter system (01050442) installed	\$2,205
25AND50BASE-00	Base for 25 and 50 CI series, 22.75" (57.8 cm) W x 24.38" (61.9 cm) D x 33.00" (83.8 cm) H, ship wt 110 lb (50 kg)	\$1,395
25AND50BASE-CF	25AND50BASE-00 with standard capacity carbon filter system (00130229) installed	\$2,205
25AND50BASE-HC	25AND50BASE-00 with high capacity carbon filter system (00978957) installed	\$2,375
25AND50BASE-CL	25AND50BASE-00 with carbonless high capacity filter system (01050442) installed	\$2,265
110BASE-00	Base for 110 CT series, 26.00" (66.0 cm) W x 29.00" (73.7 cm) D x 33.00" (83.8 cm) H, ship wt 140 lb (64 kg)	\$2,235
110BASE-CF	110BASE-00 with standard capacity carbon filter system (00130229) installed	\$3,045
110BASE-HC	110BASE-00 with high capacity carbon filter system (00978957) installed	\$3,210
110BASE-CL	110BASE-00 with carbonless high capacity filter system (01050442) installed	\$3,130

Ice and water dispenser accessories

Water treatment accessories for Symphony Plus ice and water dispensers

Item number	Description	Net price
Follett bacterial-	retentive filter system	
01233659	Bacterial-retentive filter system	\$415
01244615	Replacement filter kit for bacterial-retentive filter system	\$280
01288034	Scale inhibitor pre-filter kit for bacterial-retentive filter system	\$140
01288042	Carbon with scale inhibitor pre-filter kit for bacterial-retentive filter system	\$140
01288067	Replacement filter for scale inhibitor pre-filter kit	\$55
01288059	Replacement filter for carbon and scale inhibitor pre-filter kit	\$55
Carbonless high	capacity filter system	
01050442	Carbonless high capacity water filter system (one per ice machine)	\$420
01050426	Carbonless high capacity water filter cartridge – primary, single	\$100
01050434	Carbonless high capacity water filter cartridge – primary, carton of 6	\$485
00130211	Water pre-filter cartridge – pre-filter, single	\$25
00954305	Water pre-filter cartridge – pre-filter, carton of 12	\$135
Standard capacit	y carbon filter system	
00130229	Water filter system (one per ice machine)	\$395
00130245	Water filter cartridge – primary, single	\$85
00954297	Water filter cartridge – primary, carton of 6	\$410
00130211	Water pre-filter cartridge – pre-filter, single	\$25
00954305	Water pre-filter cartridge – pre-filter, carton of 12	\$135
High capacity car	rbon filter system	
00978957	High capacity water filter system (one per ice machine)	\$475
00978965	High capacity water filter cartridge – primary, single	\$160
00978973	High capacity water filter cartridge – primary, carton of 6	\$810
00130211	Water pre-filter cartridge – pre-filter, single	\$25
00954305	Water pre-filter cartridge – pre-filter, carton of 12	\$135
Other filtration		
00986059	Claris hardness removal filtration system	\$410
00985127	Replacement filter for Claris system	\$245

Cleaning and sanitizing accessories for Symphony Plus ice and water dispensers

Item number	Description	Net price
01089572	Pressurized water sanitizing kit for use with Follett dispensers that have a Follett water filtration system ¹	\$35
01089580	Pressurized water sanitizing kit for use with Follett dispensers that do not have a Follett water filtration system	\$80
01147826	SafeCLEAN Plus™, liquid – environmentally responsible ice machine cleaner (1 x 8 oz bottle)	\$15
01149954	SafeCLEAN Plus, liquid – environmentally responsible ice machine cleaner (6 x 8 oz bottles)	\$55
01149962	SafeCLEAN Plus, liquid – environmentally responsible ice machine cleaner (carton of 24 x 8 oz bottles)	\$185
00979674	Nu-Calgon® IMS-III sanitizer, single 16 oz bottle	\$20
01038652	Nu-Calgon IMS-III sanitizer, case of 12 x 16 oz bottles	\$135
01075431	SaniSponge™, 24 pack of sanitary sponges	\$35

¹ Applicable Follett water filter systems include 00130229, 00978957, 01050442

Other accessories for Symphony Plus ice and water dispensers

Item number	Description	Net price
01065168	Chilled water accessory package for 25 and 50 FB series – 115V models only	\$395
01063205	Chilled water accessory package for 110 CT/CM/FB series – 115V models only	\$395
01049790	Symphony Plus external drain kit - includes 10 ft (3 m) clear tubing and fitting	\$40
AFCONDPUMP	Condensate pump	\$195
AF10LBLEGS	4.00" (10.16 cm) leg kit – for 12Cl series	\$95
00188417	4.00" (10.16 cm) leg kit – for 25Cl and 50Cl series	\$100
AFCASTERKIT	Caster kit – for 25FB. 50FB. and 110FB series only	\$220

Replacement ice machine for use in existing Symphony and Symphony Plus dispensers

Item number	Width in (cm)	Depth in (cm)	Height in (cm)	Production per 24 hr lb (kg)	Condenser	Voltage	Ship wt lb (kg)	List price
R425A	18.84 (47.9)	20.00 (50.8)	17.00 (43.2)	400 (181)	air-cooled	115/60/1	131 (60)	\$7,660
R425W	18.84 (47.9)	22.06 (56.0)	17.00 (43.2)	400 (181)	water-cooled	115/60/1	131 (60)	\$7,660
P425A	15.30 (38.9)	19.90 (50.5)	16.80 (42.7)	425 (193)	air-cooled	115/60/1	130 (59)	\$7,305
CP425A	15.30 (38.9)	19.90 (50.5)	16.80 (42.7)	425 (193)	air-cooled	220/60/1	130 (59)	\$7,450
EP425A	15.30 (38.9)	19.90 (50.5)	16.80 (42.7)	425 (193)	air-cooled	230/50/1	130 (59)	\$7,450
P425W	15.30 (38.9)	19.90 (50.5)	16.80 (42.7)	425 (193)	water-cooled	115/60/1	125 (57)	\$7,305
CP425W	15.30 (38.9)	19.90 (50.5)	16.80 (42.7)	425 (193)	water-cooled	220/60/1	125 (57)	\$7,450
EP425W	15.30 (38.9)	19.90 (50.5)	16.80 (42.7)	425 (193)	water-cooled	230/50/1	125 (57)	\$7,450

Refer to matrix below for correct replacement ice machine.

eplacement ice machine ordering matrix		
Dispenser series	Replacement ice machine item number	Ice machine panel finish
Countertop and wall mount dispensers with top mounted ice machin	es	
25CT400A, 25HT400A, 50CT400A, 50HT400A	P425A	no panels
25CT400W, 25HT400W, 50CT400W, 50HT400W	P425W	no panels
110CT400A	P425A	no panels
110CT425A	P425A	no panels
110CT400W	P425W	no panels
110CT425W	P425W	no panels
Countertop and wall mount dispensers with ice machine behind fron	t splash panel	
25CI400A, 50CI400A, 25HI400A, 50HI400A	P425A	no panels
25Cl400W, 50Cl400W	P425W	no panels
25CI425A, 50CI425A, 25HI425A, 50HI425A	P425A	no panels
25CI425W, 50CI425W	P425W	no panels
Countertop and wall mount dispensers with RIDE model ice machine	S	
C25R5A, H25R5A, C50R5A, H50R5A	R425A	stainless
C25R5W, H25R5W, C50R5W, H50R5W	R425W	stainless
25CR400A, 25HR400A, 50CR400A, 50HR400A	R425A	stainless
25CR400W, 25HR400W, 50CR400W, 50HR400W	R425W	stainless
25CR425A, 25HR425A, 50CR425A, 50HR425A	R425A	stainless
25CR425W, 25HR425W, 50CR425W, 50HR425W	R425W	stainless
C110R5A	R425A	stainless
C110R5W	R425W	stainless
110CR400A	R425A	stainless
110CR400W	R425W	stainless
110CR425A	R425A	stainless

Freestanding dispensers with ice machine in base		
25FB400A, 50FB400A	P425A	no panels
25FB400W, 50FB400W	P425W	no panels
25FB425A, 50FB425A	P425A	no panels
25FB425W, 50FB425W	P425W	no panels
110FB400A	P425A	no panels
110FB400W	P425W	no panels
110FB425A	P425A	no panels
110FD42FW	D42EW/	na nanala

stainless

R425W

110CR425W

Ice machines

Compact, reliable Chewblet* extruded ice and flake ice machines in a variety of sizes to meet your needs. Choose from top mount or RIDE model configurations (extruded only).

Warranty

Maestro Plus™ and Horizon Elite™ series ice machines

Follett Products, LLC warrants to the original end user that all parts shall be free from defects in material and workmanship under normal use and service for a period of 3 years from the date of installation. Date of installation shall not exceed 90 days from date of shipment. Parts and labor for repair within this 3 year period are covered under this warranty. For products sold outside of the U.S., the labor warranty will apply only to equipment sold and serviced through a Follett Authorized Distributor in its designated territory.

The compressor shall be covered for an additional 2 years (parts only), for a total of 5 years from the date of installation.

WARRANTY CONDITIONS

- Warranty labor must be performed by the local Follett authorized service provider.
- The equipment has been installed and operated in compliance with instructions provided by Follett.
- Customer has documented record of preventive maintenance and cleaning of the machine every 6 months according to the instructions in the dispenser Installation, Operations and Service Manual.
- Malfunctions or damage due to alterations, improper operation, outdoor use, neglect, vandalism, fire, acts of God, or any situation beyond the control of Follett are expressly excluded from this warranty.
- Follett reserves the right to require that any parts covered under this warranty be returned to Follett prepaid and verified as defective upon examination.
- Any damages resulting from shipment of the unit are expressly excluded. Follett advises customers to carefully examine all shipments prior to acceptance and note all potential damage concerns on the appropriate shipping papers.
- Excess labor charges resulting from security clearance procedures, safety training, travel time greater than one hour or 50 miles (80 km), premium time labor; after hours, weekends, holidays, etc., will not be covered by Follett Products, LLC and are the responsibility of the

This warranty is expressly made in lieu of other warranties, expressed or implied, including any implied warranty of merchantability or fitness for a particular purpose except as provided in the warranty with respect to defects in material and workmanship. Follett Products, LLC will not be liable for any consequential damages, expenses, connecting or disconnecting charges, or any losses or damages resulting from a defect of the machine. Questions concerning this warranty should be directed to Follett Products, LLC, technical service at +1 (877) 612-5086 or +1 (610) 252-7301.

Maestro Plus ice machine bins – 425 series

Flake (UF) or Micro Chewblet™ (UM) ice machines with 75 lb (34 kg) of bin storage for undercounter or freestanding applications.

Stainless steel exterior with moderate production and storage capacity in a small footprint.

For additional product information, request form# 6420.



undercouter ice machine bin

				Production ca	pacity lb (kg)				
Item number	Width in (cm)	Depth in (cm)	Height² in (cm)	90 F air 70 F water (32/21 C)	70 F air 50 F water (21/10 C)	Condensing unit ³	Voltage	Approx. ship wt lb (kg)	List price
UFD425A80 ¹	23.50 (59.7)	26.00 (66.0)	33.00 (83.8)	325 (148)	425 (193)	A – SC	115/60/1	194 (88)	\$9,015
UMD425A80 ^{+,1}	23.50 (59.7)	26.00 (66.0)	33.00 (83.8)	325 (148)	425 (193)	A - SC	115/60/1	194 (88)	\$9,015

[†] ENERGY STAR* certified.

¹ Model also available in 230/50 or 208-230/60 electrical configurations. Add \$200 to list price. Replace third character with "E" for 230/50 or "C" for 208-230/60. Example: UFE425A80 or UFC425A80. Models ships EXW Incoterms 2010 – Wislina, Poland. Models not for use in the United States.

² 33.00" (83.8 cm) with leveling feet for undercounter use. 39.00" (99.1 cm) with bullet legs for freestanding application.

³ Condensing unit: A - SC = Air - self-contained

Ice Machine Model Number Configurations

			MC	D	425		A B T				
lce n	nachine		Voltage	S	eries		Condenser		Application	Co	nfiguration
MF Mae Flak (425 HC Hori Chee (710	estro Plus e ision Elite wblet izon Elite izon Elite ro Chewblet	C D	208-230/60/1 (icemaking head) Self-contained only. 115/60/1 (icemaking head) Self-contained and remote. If remote unit, outdoor condensing unit is 208-230/60/1. 230/50/1 (icemaking head) Self-contained only.	710	up to 425 lb (193 kg) up to 759 lb (345 kg)	A W		В	Harmony™ (Countertop ice and beverage dispenser) Ice storage bin	T	RIDE® (remote ice delivery equipment) Top-mount

[†] Micro ChewbletTM – For smaller Chewblet ice (approximately 3/8" long), replace second character of Horizon Elite model number with "M". Example HCD710ABS becomes HMD710ABS. Add \$235 to list price.

Maestro Plus flake ice machines for ice storage bins – 425 series

Flake ice machines for mounting on ice storage bins.

Refer to ice storage, ice transportation and ice handling section on page 37 of the price list for capacities and sizes of bins available.

For additional product information, request form# 6690 for MFD models or 6950 or 6955 for MFE and MFC models.



Top mount

Production capacity lb (kg)									
Item number	Width in (cm)	Depth in (cm)	Height in (cm)	90 F air 70 F water (32/21 C)	70 F air 50 F water (21/10 C)	Condensing unit 1	Voltage	Approx. ship wt lb (kg)	List price
MFD425ABT ²	22.70 (57.7)	24.25 (61.6)	21.25 (54.0)	325 (148)	425 (193)	A – SC	115/60/1	160 (73)	\$7,570
MFD425WBT ²	22.70 (57.7)	24.25 (61.6)	21.25 (54.0)	408 (185)	486 (221)	W – SC	115/60/1	160 (73)	\$7,570

¹ Condensing unit: A - SC = Air - self-contained W - SC = Water - self-contained

² Model also available in 230/50 or 220/60 electrical configurations. Add \$200 to list price. Replace third character with "E" for 230/50 or "C" for 220/60. Example: MFC425ABT or MFE425ABT. Models not for use in the United States.

Maestro Plus Chewblet ice machines for ice storage bins – 425 series

Top mount or RIDE model Chewblet ice machines for use with ice storage bins.

RIDE model ice machines include 10' (3 m) of insulated ice transport tube.

Refer to ice storage, ice transportation and ice handling section on page 37 of the price list for capacities and sizes of bins available.

For additional product information, request form# 6690 or 6695 for MCD models or 6945, 6950 or 6955 for MCE and MCC models.





Top mount

RIDE model

				Production ca	pacity lb (kg)				
Item number	Width in (cm)	Depth in (cm)	Height in (cm)	90 F air 70 F water (32/21 C)	70 F air 50 F water (21/10 C)	Condensing unit 1	Voltage	Approx. ship wt lb (kg)	List price
425 series to	op mount ic	e machines							
MCD425ABT †,2	22.70 (57.7)	24.25 (61.6)	21.25 (54.0)	325 (148)	425 (193)	A – SC	115/60/1	160 (73)	\$7,570
MCD425WBT ²	22.70 (57.7)	24.25 (61.6)	21.25 (54.0)	408 (185)	486 (221)	W – SC	115/60/1	160 (73)	\$7,570
425 series R	IDE ice mac	hines							
MCD425ABS †,2	18.80 (47.8)	22.75 (57.8)	17.10 (43.4)	325 (148)	425 (193)	A – SC	115/60/1	160 (73)	\$8,370
MCD425WBS ²	18.80 (47.8)	20.75 (52.7)	17.10 (43.4)	408 (185)	486 (221)	W – SC	115/60/1	160 (73)	\$8,370

[†] ENERGY STAR* certified.

Maestro Plus Chewblet ice machines for countertop ice and beverage dispensers – 425 series

Top mount ice machine requires stainless steel top kit, sold separately. See top kit charts on page"Top kits for top mount model Maestro Plus 425 series ice machines used with countertop ice and beverage dispensers" on page 31 for top kit numbers.

Ice machines with RIDE remote ice delivery equipment include 10' (3 m) of insulated ice transport tube and universal RIDE model adapter kit (item# 00182170). Factory approval required for ice transport tube lengths over 20' (6.1 m). See below for approved dispensers.

All dispensers must be configured for nugget ice. See dispenser manufacturer for appropriate nugget ice kits, if required.

For additional product information, request form# 6690 or 6695 for MCD models or 6945, 6950 or 6955 for MCE and MCC models





Top mount

RIDE model

0930 01 0933	IOI IVICE allu	MCC IIIOGEIS.							
				Production ca	apacity lb (kg)				
Item number	Width in (cm)	Depth in (cm)	Height in (cm)	90 F air 70 F water (32/21 C)	70 F air 50 F water (21/10 C)	Condensing unit ¹	Voltage	Approx. ship wt lb (kg)	List price
425 series te	op mount id	e machines							
MCD425AHT †,2	22.70 (57.7)	22.25 (61.6)	21.25 (54.0)	325 (148)	425 (193)	A – SC	115/60/1	160 (73)	\$7,570
MCD425WHT	22.70 (57.7)	22.25 (61.6)	21.25 (54.0)	408 (185)	486 (221)	W – SC	115/60/1	160 (73)	\$7,570
425 series R	RIDE ice mad	:hines							
MCD425AHS ^{†,2}	18.80 (47.8)	22.75 (57.8)	17.10 (43.4)	325 (148)	425 (193)	A – SC	115/60/1	160 (73)	\$8,370
MCD425WHS	18.80 (47.8)	22.75 (57.8)	17.10 (43.4)	408 (185)	486 (221)	W – SC	115/60/1	160 (73)	\$8,370

[†] ENERGY STAR* certified.

¹ Condensing unit: A - SC = Air - self-contained W - SC = Water - self-contained

² Model also available in 230/50 or 220/60 electrical configurations. Add \$200 to list price. Replace third character with "E" for 230/50 or "C" for 220/60. Example: MCC425ABS or MCE425ABS. Models not for use in the United States.

¹ Condensing unit: A - SC = Air - self-contained W - SC = Water - self-contained.

² Model also available in 230/50 or 220/60 electrical configurations. Add \$200 to list price. Replace third character with "E" for 230/50 or "C" for 220/60. Example: MCC425AHS or MCE425AHS. Models not for use in the United States.

Approved for RIDE model – ice and bev	erage dispensers manufactured by other	rs1
Coca-Cola Freestyle 7000 ^{2,4} / 7100 ^{3,4} / 9000 ⁴ / 9100 ⁴	Lancer 4500-22N	Servend MD175
Cornelius DB/DF/ED150BC Series	Lancer 4500-30N	Servend MD200
Cornelius DB/DF/ED175BC Series	Lancer FS-16N	Servend MD250
Cornelius DB/DF/ED200BC Series	Lancer FS-22N	Servend MDH302
Cornelius DB/DF/ED250BC Series	Lancer FS-30N	Servend MDH402
Cornelius DB/DF/ED300BC Series	Lancer FS-44N	Servend SV175
Cornelius IDC215/255 and Pro Fast Gate	Lancer Sensation and TouchPoint	Servend SV200
Cornelius IDC Pro	Pepsi Spire 3.0 ⁵ / 5.0 ⁵ / 4.1 ⁵	Servend SV250
Cornelius Flavor Fusion/Overload	Servend MD150	

Top kits for top mount model Maestro Plus 425 series ice machines used with countertop ice and beverage dispensers

Top kit accessory item number	Ice machine model	Dispenser	Dispenser model number	Dispenser series width	List price	Specification sheet form number		
Maestro Plus top	Maestro Plus top mount applications ¹							
MTF24SCP 4,6	MCD425AHT	Coca-Cola	Freestyle 9000	24"	\$690	7015		
MTF26SCP ⁴	MCD425AHT	Coca-Cola	Freestyle 9100	26"	\$685	7015		
MTF30SCP 4,7	MCD425AHT	Coca-Cola	Freestyle 7000	30"	\$830	7015		
MTF30SCP 4,8	MCD425AHT	Coca-Cola	Freestyle 7100	30"	\$830	7015		
MTC22SCP	MCD425AHT	Cornelius	DB/DF/ED150BC	22"	\$675	7015		
MTC24SCP	MCD425AHT	Cornelius	DB/DF/ED175BC	24"	\$690	7015		
MTC30SCP	MCD425AHT	Cornelius	DB/DF/ED200BC	30"	\$830	7015		
MTL22SCP	MCD425AHT	Lancer	FS-22N/4500-22N	22"	\$675	7015		
MTL30SCP	MCD425AHT	Lancer	4500-30N	30"	\$830	7015		
MTL30SCP-STP	MCD425AHT	Lancer	Sensation/TouchPoint	30"	\$830	7015		
MTL44SCP	MCD425AHT	Lancer	Sensation	44"	\$830	7015		
MTP24SCP	MCD425AHT	Pepsi	Spire 3.0	24"	\$685	7015		
MTP30SCP	MCD425AHT	Pepsi	Spire 5.0 / 4.1	30"	\$830	7015		

Top kits for RIDE model Maestro Plus and Horizon Elite series ice machines for use with countertop ice and beverage dispensers

Top kit accessory item number	Ice machine model	Dispenser	Dispenser model number	Dispenser series width	List price			
Required Maestro Plus series RIDE model stainless steel adapter kits ¹								
MSF30SC ^{2, 4}	Available for all	Coca-Cola	Freestyle 7000	30"	\$405			
MSF26SC ⁴	models that end in HS.	Coca-Cola	Freestyle 9100	26"	\$385			
MSP24SC ⁵	Example:	Pepsi	Spire 3.0	24"	\$385			
MSP30SC 5	MCD425AHS	Pepsi	Spire 5.0 / 4.1	30"	\$405			

Optional Maestro Plus and Horizon Elite series RIDE model stainless steel adapter kits ¹								
MSC22SC		Cornelius	DB/DF/ED150BC	22"	\$1,570			
MSC24SC	Available for all	Cornelius	DB/DF/ED175BC	24"	\$1,640			
MSC30SC	models that end in HS.	Cornelius	DB/DF/ED200BC	30"	\$1,715			
MSC30SC	Example:	Cornelius	DB/DF/ED250BC	30"	\$1,715			
MSC44SC	MCD425AHS	Cornelius	DB/DF/ED300BC	44"	\$1,750			
MSL22SC	MCE425AHS	Lancer	FS-22N	22"	\$1,570			
MSL30SC	HCD710AHS	Lancer	4500-30N	30"	\$1,715			
MSL30SC		Lancer	FS-30N	30"	\$1,715			

¹ All dispensers must be configured for nugget ice. See dispenser manufacturer for appropriate nugget ice kits, if required. Approved dispensers for top mount ice machine applications are listed above.

² Top kit MSF30SC required with Coca-Cola Freestyle 7000. Top adapter IC Code 46412 and ice kit IC Code 46430 must also be ordered from Coca-Cola.

³ Top kit MSF30SC required with Coca-Cola Freestyle 7100. Top adapter IC Code 46751 and ice kit IC Code 46430 must also be ordered from Coca-Cola.

⁴ Consult with Coca-Cola and Follett to qualify application prior to ordering.

⁵ RIDE application is approved only for Pepsi Spire 3.0, 5.0 and 4.1 designed for top mount ice machines and requires MSP24SC for 3.0 and MSP30SC for 5.0 and 4.1, ordered separately. For manual fill versions of Pepsi Spire 3.0, 5.0 and 4.1, contact factory.

⁶ Adapter must also be ordered from Coca-Ćola. IC Code: 46010 (Silver), 46011 (Red) or 46012 (Black).

⁷ Top adapter IC Code 46412 and ice kit IC Code 46430 must also be ordered from Coca-Cola. ⁸ Top adapter IC Code 46753 and ice kit IC Code 46430 must also be ordered from Coca-Cola.

Horizon Elite Chewblet ice machines for ice storage bins – 710 series

Ice machines with RIDE remote ice delivery equipment include 10' (3 m) of insulated ice transport tube. Maximum run length of ice transport tube is 75' (22.8 m).

Refer to ice storage, ice transportation and ice handling section on page 37 of the price list for capacities and sizes of bins available.

Micro Chewblet – For smaller Chewblet ice (approximately 3/8" long), replace second character of Horizon Elite number with "M". Example HCD710ABT becomes HMD710ABT. Add \$235 to list price.

For additional product information, request form# 8225.





Top mount

RIDE model

Production capacity lb (kg)

				(9,				
Item number	Width in (cm)	Depth in (cm)	Height in (cm)	90 F air 70 F water (32/21 C)	70 F air 50 F water (21/10 C)	Condensing unit	Voltage	Approx. ship wt lb (kg)	List price
710 series t	op mount ic	e machines							
HCD710ABT †	22.70 (57.7)	24.50 (62.2)	21.25 (54.0)	586 (266)	759 (345)	$A - SC^1$	115/60/1	190 (87)	\$10,370
710 series R	710 series RIDE ice machines								
HCD710ABS †	22.70 (57.7)	24.50(62.2)	21.25 (54.0)	586 (266)	759 (345)	A – SC ¹	115/60/1	190 (87)	\$11,170

[†] ENERGY STAR* certified.

Horizon Elite Chewblet ice machines for countertop ice and beverage dispensers – 710 series

Top mount ice machine requires stainless steel top kit, sold separately. See top kit charts on page 33 .

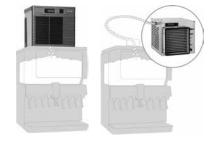
For RIDE model ice machine that automatically fills countertop ice and beverage dispensers. No stainless steel top required*. All parts required for installation are included with the ice machine. Refer to specification sheet, form# 8225, for approved applications. See page 34 for approved dispensers.

Ice machines with RIDE remote ice delivery equipment include 10' (3 m) of insulated ice transport tube. Maximum run length of ice transport tube is 75' (22.8 m).

All dispensers must be configured for nugget ice. See dispenser manufacturer for appropriate nugget ice kits, if required.

Micro Chewblet – For smaller Chewblet ice (approximately 3/8" long), replace second character of Horizon Elite number with "M". Example HCD710AHT becomes HMD710AHT. Add \$235 to list price.

For additional product information, request form# 8225.



RIDE model Top mount

Production capacity lb (ka)

Item number	Width in (cm)	Depth in (cm)	Height in (cm)	90 F air 70 F water (32/21 C)	70 F air 50 F water (21/10 C)	Condensing unit	Voltage	Approx. ship wt lb (kg)	List price
710 series t	710 series top mount ice machines								
HCD710AHT †	22.70 (57.7)	24.50 (62.2)	21.25 (54.0)	586 (266)	759 (345)	A – SC ¹	115/60/1	190 (87)	\$10,370
710 series RIDE ice machines									
HCD710AHS [†]	22.70 (57.7)	24.50 (62.2)	21.25 (54.0)	586 (266)	759 (345)	$A - SC^1$	115/60/1	190 (87)	\$11,170

[†] ENERGY STAR* certified.

¹ Condensing unit: A - SC = Air - self-contained

^{*} Coca-Cola Freestyle and Pepsi Spire 3.0 and 5.0 require top kit, see page 34.

¹ Condensing unit: A - SC = Air - self-contained

Approved for RIDE model – ice and beverage dispensers manufactured by others ¹								
Coca-Cola Freestyle 7000 ^{2, 4} / 7100 ^{2,3} / 9000 ⁴ / 9100 ⁴	Follett Symphony Plus™ 110CM	Pepsi Spire 3.0 ⁵ / 5.0 ⁵ / 4.1 ⁵	Servend SV250					
Cornelius DB/DF/ED150BC Series	Lancer 4500-22N	Servend MD150						
Cornelius DB/DF/ED175BC Series	Lancer 4500-30N	Servend MD175						
Cornelius DB/DF/ED200BC Series	Lancer FS-16N	Servend MD200						
Cornelius DB/DF/ED250BC Series	Lancer FS-22N	Servend MD250						
Cornelius DB/DF/ED300BC Series	Lancer FS-30N	Servend MDH302						
Cornelius IDC215/255 and Pro Fast Gate	Lancer FS-44N	Servend MDH402						
Cornelius IDC Pro	Lancer Sensation/TouchPoint	Servend SV175						
Cornelius Flavor Fusion/Overload	Lancer Bevariety	Servend SV200						

All dispensers must be configured for nugget ice. See dispenser manufacturer for appropriate nugget ice kits, if required. See table below for table of approved dispensers for top mount ice machines.

Top kits for Horizon Elite 710 RIDE ice machines for use with countertop ice and beverage dispensers

Top kit accessory item number	Ice machine model	Dispenser	Dispenser model number	Dispenser series width	List price			
Required Horizon Elite series RIDE model stainless steel adapter kits ¹								
HSF30SC ^{2, 3}	Available for all	Coca-Cola	Freestyle 7000	30"	\$405			
HSF26SC ³	models that end in HS.	Coca-Cola	Freestyle 9100	26"	\$405			
MSP24SC ⁴	Example:	Pepsi	Spire 3.0	24"	\$385			
MSP30SC ⁴	HCD710AHS	Pepsi	Spire 5.0	30"	\$405			

¹ All dispensers must be configured for nugget ice. See dispenser manufacturer for appropriate nugget ice kits, if required. See table below for table of approved dispensers for top mount ice machines.

² Top kit MSF30SC required with Coca-Cola Freestyle 7000. Top adapter IC Code 46412 and ice kit IC Code 46430 must also be ordered from Coca-Cola.

³ Top kit MSF30SC required with Coca-Cola Freestyle 7100. Top adapter IC Code 46751 and ice kit IC Code 46430 must also be ordered from Coca-Cola.

⁴Consult with Coca-Cola and Follett to qualify application prior to ordering.

⁵ RIDE application is approved only for Pepsi Spire 3.0, 5.0 and 4.1 designed for top mount ice machines and requires MSP24SC for 3.0 and MSP30SC for 5.0 and 4.1, ordered separately. For manual fill versions of Pepsi Spire 3.0, 5.0 and 4.1, contact factory.

² Top kit HSF30SC required with Coca-Cola Freestyle 7000. Top adapter IC Code 46412 and ice kit IC Code 46430 must also be ordered from Coca-Cola.

³ Consult with Coca-Cola and Follett to qualify application prior to ordering.

⁴ RIDE application is approved only for Pepsi Spire 3.0, 5.0 and 4.1 designed for top mount ice machines and requires MSP24SC for 3.0 and MSP30SC for 5.0 and 4.1, ordered separately. For manual fill versions of Pepsi Spire 3.0, 5.0 and 4.1, contact factory.

Top kits for Horizon Elite 710 series ice machines for use with countertop ice and beverage dispensers

Top kit accessory item number	Ice machine model series	Dispenser manufacturer	Dispenser model number	Dispenser series width	Installation orientation – <u>F</u> ront or <u>B</u> ack ¹	List price	Specification sheet form number
Horizon top mour	nt applications – 22	2 - 44 inch disp	ensers ²				
H22F24-F ^{3,4}	710A	Coca-Cola	Freestyle 9000	24"	F only	\$685	8225
H22F26-F ³	710A	Coca-Cola	Freestyle 9100	26"	F only	\$685	8225
H22F30-F ^{3,5}	710A	Coca-Cola	Freestyle 7000	30"	F only	\$830	8225
H22F30-F ^{3,7}	710A	Coca-Cola	Freestyle 7100	30"	F only	\$830	8225
H22C22-F	710A	Cornelius	DB/DF/ED150 series	22"	F only	\$670	8225
H22C24-F	710A	Cornelius	DB/DF/ED175 series	24.5"	F only	\$685	8225
H22C30-F	710A	Cornelius	DB/DF/ED200 series	30"	F only	\$830	8225
H22C30-F	710A	Cornelius	DB/DF/ED250 series	30"	F only	\$830	8225
H22C30-F-FF	710A	Cornelius	Flavor Fusion/Overload	30"	F only	\$1,095	8225
H22C30-F-IDC ⁸	710A	Cornelius	IDC 215/255 and Pro Fast Gate	30"	F only	\$1,095	8225
H22C44	710A	Cornelius	DB/DF/ED300 series	44"	F or B	\$955	8225
H22L22-F	710A	Lancer	FS-22N	22"	F only	\$685	8225
H22L30-F	710A	Lancer	4500-30N	30"	F only	\$830	8225
H22L30-F	710A	Lancer	FS-30N	30"	F only	\$830	8225
H22L30-F-STP	710A	Lancer	Bevariety	30"	F only	\$830	8225
H22L30-F-STP	710A	Lancer	30" Sensation/Touchpoint	30"	F only	\$830	8225
H22L44-F-STP	710A	Lancer	44" Sensation	44"	F only	\$830	8225
H22P24-F ⁸	710A	Pepsi	Spire 3.0	24"	F only	\$685	8225
H22P30-F ⁸	710A	Pepsi	Spire 5.0 / 4.1	30"	F only	\$830	8225
H22S44	710A	Servend	MDH-302	44"	F or B	\$955	8225
H22S60	710A	Servend	MDH-402	60"	DF, DB	\$1,145	8225
H22S60	710A	Servend	MDH-402	60"	RF, LF, RB, LB	\$830	8225

¹ Installation orientations available:

Note: For any other installation orientations, contact factory.

DF – 2 front facing Horizon Elite ice machines

LF – 1 Horizon Elite ice machine - left side - front facing

RB –1 Horizon Elite ice machine - right side - back facing

RF – 1 Horizon Elite ice machine - right side - front facing

DB – 2 back facing Horizon Elite ice machines

LB – 1 Horizon Elite ice machine - left side - back facing

² All dispensers must be configured for nugget ice. See dispenser manufacturer for appropriate nugget ice kits, if required.

³ Consult with Coca-Cola and Follett to qualify application prior to ordering.

⁴Adapter must also be ordered from Coca-Cola. IC Code: 46010 (Silver), 46011 (Red) or 46012 (Black).

⁵Top adapter IC Code 46412 and ice kit IC Code 46430 must also be ordered from Coca-Cola. ⁶ Top adapter IC Code 46753 and ice kit IC Code 46430 must also be ordered from Coca-Cola.

⁷Top adapter IC Code 46751 and ice kit IC Code 46430 must also be ordered from Coca-Cola.

⁸ Contact factory regarding IDC Pro.

⁹ RIDE application is approved only for Pepsi Spire 3.0, 5.0 and 4.1 designed for top mount ice machines and requires MSP24SC for 3.0 and MSP30SC for 5.0 and 4.1, ordered separately. For manual fill versions of Pepsi Spire 3.0, 5.0 and 4.1, contact factory.

Ice machine accessories

Water treatment accessories for ice machines

Item number	Description	Net price
Follett bacterial-	retentive filter system	
01233659	Bacterial-retentive filter system	\$415
01244615	Replacement filter kit for bacterial-retentive filter system	\$280
01288034	Scale inhibitor pre-filter kit for bacterial-retentive filter system	\$140
01288042	Carbon with scale inhibitor pre-filter kit for bacterial-retentive filter system	\$140
01288067	Replacement filter for scale inhibitor pre-filter kit	\$55
01288059	Replacement filter for carbon and scale inhibitor pre-filter kit	\$55
Carbonless high	capacity filter system	
01050442	Carbonless high capacity water filter system (one per ice machine) – Horizon Elite and Maestro Plus series ice machines	\$420
01050426	Carbonless high capacity water filter cartridge – primary, single	\$100
01050434	Carbonless high capacity water filter cartridge – primary, carton of 6	\$485
00130211	Water pre-filter cartridge – pre-filter, single	\$25
00954305	Water pre-filter cartridge – pre-filter, carton of 12	\$135
Standard capacit	y carbon filter system	
00130229	Water filter system (one per ice machine) – Maestro Plus series ice machines	\$395
00130245	Water filter cartridge – primary, single	\$85
00954297	Water filter cartridge – primary, carton of 6	\$410
00130211	Water pre-filter cartridge – pre-filter, single	\$25
00954305	Water pre-filter cartridge – pre-filter, carton of 12	\$135
High capacity ca	rbon filter system	
00978957	High capacity water filter system (one per ice machine) – Horizon Elite series ice machines	\$475
00978965	High capacity water filter cartridge – primary, single	\$160
00978973	High capacity water filter cartridge – primary, carton of 6	\$810
00130211	Water pre-filter cartridge – pre-filter, single	\$25
00954305	Water pre-filter cartridge – pre-filter, carton of 12	\$135
Other filtration		
00986059	Claris hardness removal filtration system	\$410
00985127	Replacement filter for Claris system	\$245

Cleaning and sanitizing accessories for ice machines

Item number	Description	Net price
01147826	SafeCLEAN Plus, liquid – environmentally responsible ice machine cleaner (1 x 8 oz bottle)	\$15
01149954	SafeCLEAN Plus, liquid – environmentally responsible ice machine cleaner (6 x 8 oz bottles)	\$55
01149962	SafeCLEAN Plus, liquid – environmentally responsible ice machine cleaner (carton of 24 x 8 oz bottles)	\$185
00979674	Nu-Calgon IMS-III sanitizer, single 16 oz bottle	\$20
01038652	Nu-Calgon IMS-III sanitizer, case of 12 x 16 oz bottles	\$135

Other accessories for ice machines

Item number	Description	Net price
01068477	Slide-out ice machine accessory for air- and water-cooled ice machines (Harmony applications only) – allows air- and water-cooled RIDE model Maestro Plus 425 series ice machine to slide-out without disconnecting utilities	\$485
AFWALLMTBRKT	Wall mount bracket for Maestro Plus 425 series RIDE model ice machines	\$170
00997098	Wall mount bracket for Horizon Elite 710 series RIDE model ice machines	\$230

Item number	Description	Net price		
00174896	Insulated polywire transport tube for installations requiring more than the standard 10' (3 m) length, purchased in 5' (1.52 m) increments			
AFR400STND	Ice machine stand for Maestro Plus 425A/W series – height adjustable from 6.80" (17.27 cm) to 8.30" (21.08 cm)	\$360		
00997080	Ice machine stand for Horizon Elite 710 series – height adjustable from 6.80" (17.27 cm) to 8.30" (21.08 cm)	\$365		
Item number	Description	List price		
Micro Chewblet ice	For smaller Chewblet ice (approx. 3/8" long), replace second character of Horizon model numbers with "M". Example: HCD710ABS becomes HMD710ABS.	\$235		

Ice storage, ice transport and ice handling

Follett offers ice storage, dispensing and transport solutions in capacities and sizes to meet nearly every need. All with features that can make your ice management easier, safer, and more sanitary than you ever thought possible. Please visit www.follettice.com for more bin models than listed here.

Warranty

Slope front bins

Follett Products, LLC warrants to the original end user that the cabinet exterior, including the top and trim, and the interior liner will be free of corrosion for 3 years from the date of installation. Date of installation shall not exceed 90 days from date of shipment. Parts and labor for corrosion repair within this 3 year period are covered under this warranty.

All other integral components are covered against defects in material and workmanship under normal use and service for 2 years from the date of installation. Date of installation shall not exceed 90 days from date of shipment. Parts and labor for repair within this 2 year period are covered under this warranty. For products sold outside of the U.S., the labor warranty will apply only to equipment sold and serviced through a Follett Authorized Distributor in its designated territory.

Removal of ice machine to service bin and any labor costs incurred are expressly excluded from this warranty.

WARRANTY CONDITIONS

- Warranty labor must be performed by the local Follett authorized service provider.
- The equipment has been installed and operated in compliance with instructions provided by Follett.
- Malfunctions or damage due to alterations, improper operation, outdoor use, neglect, vandalism, fire, acts of God, or any situation beyond Follett's control are expressly excluded from this warranty.
- Follett reserves the right to require that any parts covered under this warranty be returned to Follett prepaid and verified as defective upon examination.
- Any damages resulting from shipment of the unit are expressly excluded. Follett advises customers to carefully examine all shipments prior to acceptance and note all potential damage concerns on the appropriate shipping papers.
- Excess labor charges resulting from security clearance procedures, safety training, travel time greater than one hour or 50 miles (80 km), premium time labor; after hours, weekends, holidays, etc., will not be covered by Follett Products, LLC and are the responsibility of the equipment owner.

This warranty is expressly made in lieu of other warranties, expressed or implied, including any implied warranty of merchantability or fitness for a particular purpose except as provided in the warranty with respect to defects in material and workmanship. Follett Products, LLC will not be liable for any consequential damages, expenses, connecting or disconnecting charges, or any losses or damages resulting from a defect of the machine. Questions concerning this warranty should be directed to Follett Products, LLC, technical service at +1 (877) 612-5086 or +1 (610) 252-7301.

Slope front bins

Small to medium capacity ice storage bins. Bin exterior for all models includes stainless steel front and sides. Bin interior includes polyethylene-lined walls and stainless steel bottom. All bins include stainless top, which is custom cut for ice machine(s) and 6.00" (15.24 cm) plastic adjustable legs.

For additional product information, request form# 9135.



Slope front bin

Item number†	Max. bin cap. lb (kg)	Width in (cm)	Depth in (cm)	Height w/ legs in (cm)	Req'd door access in (cm)	Approx. ship wt lb (kg)	List price
300-22 ¹	300 (136)	22.00 (55.9)	31.50 (80.0)	40.00 (101.6)	23.00 (58.4)	128 (58)	\$2,200
425-30	430 (195)	30.00 (76.2)	31.50 (80.0)	40.00 (101.6)	31.00 (78.7)	144 (65)	\$3,060
650-44	660 (299)	44.00 (111.8)	31.50 (80.0)	40.00 (101.6)	32.00 (81.2)	178 (81)	\$4,230
950-48	950 (431)	48.00 (121.9)	31.50 (80.0)	50.00 (127.0)	32.00 (81.2)	207 (94)	\$4,340
1025-52	1030 (467)	52.00 (132.1)	31.50 (80.0)	50.00 (127.0)	32.00 (81.2)	217 (98)	\$4,455

[†] Purchase orders must clearly indicate the make and model of the ice machine(s) being used with the bin to properly prepare the bin top. Lack of this information will result in a delay in order processing.

¹ Model 300-22 only for use with Follett® Maestro Plus 425 and Horizon Elite 710 series ice machines. Additional bin types available. Contact factory.

www.folletthealthcare.com JANUARY 1, 2021 ■ 39

Incoterms is a trademark of the International Chamber of Commerce.
ENERGY STAR and the ENERGY STAR mark are registered trademarks owned by the U.S. Environmental Protection Agency. Pyxis is a registered trademark of CareFusion in the United States and other countries. Omnicell is a registered trademark of Carerusion in the United States.

Omnicell is a registered trademark of Omnicell, Inc. in the United States.

medDISPENSE is a registered trademark of InterMetro Industries Corp. in the United States and other countries.

FOLLETT HEALTHCARE, HORIZON ELITE, MAESTRO PLUS, MICRO CHEWBLET, SAFECLEAN PLUS, SANISPONGE, SENSNORSAFE, and SYMPHONY PLUS are trademarks of Follett Products, LLC.

CHEWBLET, FOLLETT and RIDE are registered trademarks of Follett Products, LLC, registered in the US.

