

blood bank refrigerators



Model configurations							
Storage system	Hinging	Heated door	Keypad	Door style	Item number		
6 drawers	right	yes	yes	glass	REF20-BB-RHTKPG		
6 drawers	right	yes	no	glass	REF20-BB-RHT00G		
6 drawers	right	no	yes	glass	REF20-BB-R00KPG		
6 drawers	right	no	no	glass	REF20-BB-R0000G		
6 drawers	left	yes	yes	glass	REF20-BB-LHTKPG		
6 drawers	left	yes	no	glass	REF20-BB-LHT00G		
6 drawers	left	no	yes	glass	REF20-BB-L00KPG		
6 drawers	left	no	no	glass	REF20-BB-L0000G		

#### **Features**

# Powerful refrigeration system and superior plenum air distribution

- modular refrigeration system with microprocessor controller provides a  $\pm 1$  C (1.8 F) performance throughout
- industry-exclusive plenum air distribution delivers cold air at six different levels
- auto-evaporating condensate
- meets AABB, ARC and FDA standards for blood storage at 4 C

#### User-friendly interface

- 7" LCD capacitive touchscreen digital temperature display available in user-programmable C or F
- integral event and data logging with easy downloading via convenient USB port

#### Protection for your valuable products

- audible and visual high/low temperature, door open, power failure, low battery alarms
- integral 6.00" (15.24 cm) 7-day chart recorder standard with 50 Celsius charts
- dry contacts for remote alarming

#### Superior drawer system for easy, trouble-free rolling

- six full-extension stainless steel drawers store up to (312) 450 ml bags
- stainless steel roller bearings and S-track design eliminate binding and uneven
- drawers and slides lift out without tools for easy cleaning
- track/drawer interface minimizes risk of catching product tubing in slides

#### Full stainless steel cabinet and high quality components

- full stainless steel interior and exterior provide resistance to rust and corrosion
- quick-connect RTD product temperature probe easily accessible inside storage cabinet
- dished stainless floor contains spills for easy clean up
- heavy-duty dual casters roll easily and lock securely
- 2.75" (6.98 cm) of CARB compliant non-HFC foam throughout

### Heavy-duty door for ease of use and energy savings

- dual-pane glass door with ADA-compliant full length locking handle
- energy-efficient low-E glass coating to reduce energy loss by 30 50% compared to non-coated glass
- glass remains condensation-free to 27 C (80 F) at 60% RH and eliminates need for heated doors in most applications
- self-closing hinges lock open at 90 degrees for easy loading



#### Features (continued)

#### Cool, energy-efficient LED lights

- full length LED light bars illuminate all drawers
- instant-on LEDs eliminate delay of fluorescent lights and deliver longer life
- energy-efficient LEDs allow products to be placed next to lights
- auto on with door opening; ON/OFF front panel switch

#### Warranty

- 2 years parts, 5 years compressor parts, 2 years labor

## Factory-installed options

Left-hinged door, facing unit (right-hinged door standard)

Integral keypad and electronic locking system with keyed access manual override

Heated glass door and frame (recommended for ambients above 27 C (80 F), 60% RH)

NOTE: Factory-installed options must be specified at time of order – for details contact factory or your local sales representative.

#### Accessories

Replacement CRS (Complete Refrigeration System) module. 2 years parts, 5 years compressor parts, 2 years labor warranty. (item# 00939785)

Replacement "quick-connect" RTD probe with ISO 17025 certificate of traceable calibration (item# 01140458)

Glycerine, 16 oz (item# 00959296)

Additional key for glass door (item# 00945436)


Wall bracket kit, seismic anchoring (item# 00927194)

NOTE: Accessories ship separately.

Touchscreen display

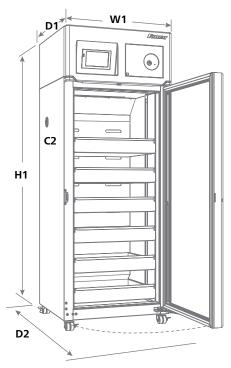
Integral 6.00" (15.24 cm) 7-day chart recorder






Specification			
Nominal capacity	19.7 cu ft		
Ventilation clearance	10.00" (25.4 cm) top, 2.00" (5.08 cm) back		
Exterior	2.00 (3.08 CIII) back		
W1 Width	20.75    /75.6 \		
	29.75" (75.6 cm)		
<b>D1</b> Depth with handle	30.50" (77.5 cm)		
H1 Height with casters	79.50" (201.9 cm)		
Casters	(4) swiveling dual wheel casters with toe locks		
<b>D2</b> Door swing	56.50" (143.5 cm)		
Interior			
Height	55.94" (142.1 cm)		
Lighting	(2) energy efficient full length LED lights		
Storage system	(6) full-extension stainless steel drawers with shielded roller bearings and stainless S-tracks		
Overall drawer dimensions	23.50" W x 20.71" L x 4.05" D (59.7 x 52.6 x 10.29 cm)		
Inside drawer dimensions	22.50" W x 19.94" L x 3.00" D (57.2 x 50.6 x 7.62 cm)		
Space between drawers	8.00" (20.32 cm)		
Working load rating per drawer	59 lb (27 kg)		
Max. load rating per drawer	88 lb (40 kg)		
Door configurations			
Door	dual-pane glass door		
Door lock	cylinder type with one key		
Door handle	ADA-compliant, full length handle		
Door hinges	torsion rod self-closing with 90° hold open feature		
Gasket	magnetic dart style (replaceable)		
Electrical	magnetic dare style (replaceable)		
<b>C1</b> Electrical 115 V/60/1 (103 - 132 V)	8.4 run load amps, NEMA 5-15 90° hospital-grade plug. 9' (2.7 m) cord.		
Maximum size of branch circuit overcurrent device	15 amps dedicated circuit		
Controls			
Temperature display	7" LCD capacitive touchscreen digital temperature display available in user-programmable C or F		
C2 3rd party probe access	soft access port on left side of cabinet		
Product temperature display probe	(2) quick-connect RTD (± 0.4 C, ± 0.7 F)		
Temperature probe calibration	top probe calibration in 0.1° increments		
Password protection PIN	4 digit password to prevent interface setting/selection changes		
Date and time	programmable		
Product simulation bottle size	(2) 125 ml		
Refrigeration and defrost probes	NTC thermistor type		
Refrigeration cycle with probe error	factory set at 4 min on, 8 off,		

## Dimensional drawing





FOLLETT HEALTHCARE is trademark of Follett Products LLC. FOLLETT is a registered trademark of Follett Products LLC, registered in the US. Follett reserves the right to change specifications at any time without obligation.

user adjustable

Programmable operating range	2.2 to 10 C (36 to 50 F)		
Factory preset	3.3 C		
Alarming			
High and low product temperature	audible and visual, user		
alarm (top probe)	programmable set points in C or F		
Power failure alarm	audible and visual		
Door ajar alarm	audible and visual		
Probe error alarm	audible and visual		
Alarm mute	10 minute ring-back		
Alarm volume	0-10 scale		
Low battery alert	audible and visual		
Back-up battery status	shows voltage level		
Min/max temperature log	shows highest and lowest product temperature since last reset occurred		
Remote contacts	NO/NC standard, located behind front panel		
Data logging	-		
Information log	graphs or displays temperature data and displays chronological event data (50,000 data points)		
Data export	USB export capabilities		
System performance			
Top-to-bottom	± 1 C (1.8 F)		
temperature consistency Refrigeration system	integral top-mounted module with		
nemgeration system	1/3 hp compressor and air-cooled condenser		
Refrigerant and charge	Non-CFC R134a refrigerant, 11.4 oz		
Air circulation system	ducted air to each storage level through back plenum openings, front face return		
Air temperature pull down	24 to 5 C (75 to 41 F) in 40 minutes		
Product simulation bottle temperature pull down	24 to 5 C (75 to 41 F) in 120 minutes		
Energy consumption	5.4 kWh/day (auto-off defrost)		
BTU/hr normal heat rejection, includes duty cycle (75 F ambient)	955 BTU/hr (280 Watts)		
BTU/hr maximum (total) heat rejection, continuous operation (75 F ambient)	3185 BTU/hr (933 Watts)		
Shipping			
Shipping size	43.00" W x 35.00" D x 82.00" H (109.2 x 88.9 x 208.3 cm)		
Approximate refrigeration module net weight	62 lb (28 kg)		
Approximate net weight	390 lb (177 kg)		
Approximate ship weight	475 lb (215 kg)		

SHORT FORM SPECIFICATIONS: Upright refrigerator with 19.7 cu ft of nominal capacity. To include (6) full-extension stainless steel drawers with shielded roller bearings and stainless S-tracks. Environmentally responsible R134a refrigeration system to include an integral top-mounted module with 1/3 hp compressor and air-cooled condenser. 7" LCD capacitive touchscreen with user selectable C or F. Event and data logging with USB download capability. Air circulation system to duct air through back plenum openings with front face return. Storage area to be insulated with CARB compliant non-HFC foam. 9' (2.7 m) power cord with NEMA 5-15 90° hospital-grade plug. UL listed.





NOTE: For indoor use only